

50th ANNUAL REPORT 2021/2022 SEASON

WE DON'T PLAY FOR ADULATION

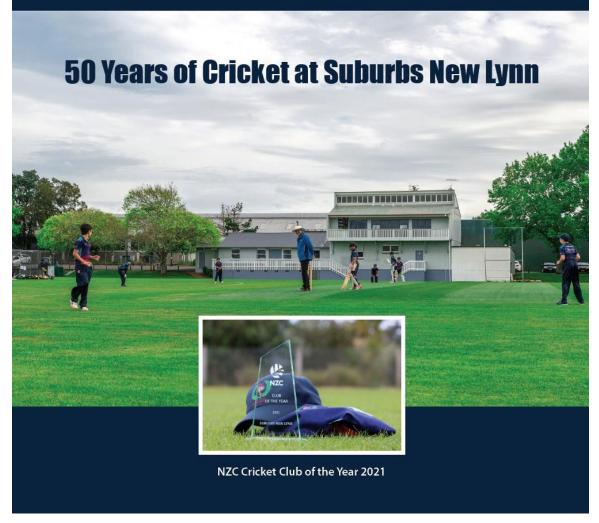


TABLE OF CONTENTS

PAGE	PART ONE	2021-22 SEASON REVIEW
3	Chair's Report	
6	Season Highlights	
15	Office Holders	
16	Representative Hor	nours
17	Sponsors and Comr	nunity Partners
	PART TWO	AWARDS AND PRIZEGIVING
18	SNLCC Cricketer of	the Year Awards
18	Senior Club Awards	
19	Junior Club Awards	
	PART THREE	SEASON STATISTICS AND REPORTS
21	Premier Mens Grad	le
23	Premier Women Re	eserve Grade
26	Premier Mens Rese	rve Grade
28	Player Leader Board	ds
	PART FOUR	CLUB HISTORY & STATISTICS
34	Introduction	
36	Career Records – ba	atting, bowling, wicket keeping, fielding.
42	Record Season Aggi	regates
45	All Time Record Per	formance
48	New Zealand and A	uckland Representatives
	PART FIVE	FINANCIAL STATEMENTS
49	Treasurer's Report	
53	Financial Statement	ts and Auditors Report



New Outdoor Format Junior Prizegiving

PART ONE 2021-22 SEASON REVIEW

Chair Report

It is my great pleasure to provide the Chair's Report for the 2021-22 season.

The season just completed was the 50th for Suburbs New Lynn Cricket Club. Much was planned during the winter to celebrate this milestone but unfortunately Covid had other ideas and as the summer approached it began to look doubtful as to whether there would even be a cricket season. As October rolled around and cricket got underway throughout the country, Auckland remained in a Level 3 lockdown and the start of the season had to be delayed.

Auckland Cricket did its best to plan for multiple scenarios but as the weeks went by the restrictions remained in place. Some outdoor training was possible, but the Indoor Centre remained closed. Understandably registrations were low as members waited to see what would be possible.

With the introduction of vaccine mandates and the Covid Traffic Light System play was finally possible in December. Remarkably registrations quickly picked up and the desire to get out there and enjoy some cricket overcame the natural concern over health issues. Luckily once the season got underway it proceeded without any further disruption.

The late start to the season and ongoing health and safety requirements meant that much of what had been planned for the 50th celebrations had to be cancelled. But we were able to proceed with the book launch of the club history (We don't play for adulation – 50 years of cricket at Suburbs New Lynn), to host a great 'Chairman's vs President's Old Boys match at Ken Maunder and to stage a great Golf Day at Helensville. More on these celebrations in the season highlights section.

Membership

With the Covid disruption membership numbers were always going to take a hit but the worse- case scenarios never came to fruition and by the end of the season our playing numbers once again made us one of the biggest clubs in New Zealand.

Our official playing membership on CricHQ is now 862 players spread across 81 teams. Add in over 200 non-playing members and we have retained the position of the third largest club in Auckland.

The Senior section of the club fielded 31 teams this season which confirms us as the largest senior club in New Zealand.

- 10 Men's Grade Cricket teams (no 2 day games were played this season)
- 9 Men's One Day teams
- 11 T20 Men's teams
- 1 Women's Premier Reserve side

The Junior section of the club fielded 54 junior teams

- Midgets 43 registrations
- 10 Year 3 & 4 Action Cricket teams
- 3 Under 10 teams
- 6 Under 11 teams (incl 2 girls' teams)
- 8 Under 12 teams
- 13 Under 13 teams (incl 1 girls' team)
- 9 Under 15 teams
- 1 Under 16 teams (girls)
- 4 Under 17 teams
- 2 Under 23 team

Playing Success

For some reason this season the championship cupboard was almost bare, with only one team bringing home a title. But this was compensated for by the fact that this team was the Premiers who won the Richard Jones Cup to take out the Minor Premier One Day Championship.

It was a strange season for our flagship team. The season before they had won the prestigious Hedley Howarth Two Day championship but had also come last in their section of the Jeff Crowe One Day Championship. Now with Two Day cricket cancelled due to Covid they could not defend their title and could only compete in the minor One Day division. It is a credit to the team that they did the job and took out this championship convincingly so that next season they will be in the top division for both Two Day and One Day cricket.

The various winners of individual honours are recorded elsewhere in this report. We extend our congratulations to all of them on having such a successful season.

Coaching and Player Development

Suburbs has always placed great importance on coaching and player development. During the winter our Premier and Youth Academy coach Jonny Bassett-Graham accepted a full-time position with Auckland Cricket. We were delighted for Jonny as he follows his dream of a career in cricket coaching, but it left a big hole for the club. Luckily, after a quick recruitment process, Mohammad Wajihuddin (Wajih) was appointed to the role of Premier Squad Coach, and he did a good job under difficult circumstances over the summer.

He was ably supported by Trevor Payle and Sahil Mehta as our staff coaches. Trevor changed his focus to concentrate on Women's Cricket this season and did a fabulous job as that section of the club continues to grow and prosper. This meant a new coach was required for the Senior 3rd/4th grade squad and the club was pleased to appoint Hemant Kasanji. We also created a new position of Junior Cricket Development Manager and Ryan Hibberd did an exceptional job in this role. Many thanks as always to all our staff coaches and also to all the volunteer parent coaches who do such a great job with our junior teams.

With the Covid disruptions it was a difficult year for both the coaches and the players, and we were not able to do as much in this area as we would have liked. Following a review, the Executive and Junior Committees have agreed to make this area a priority going forward and to invest more into the area of coaching and player development for the coming season.

Governance and Administration


A huge thank you to both the Executive Committee and the Junior Committee who together provided sound leadership and strategic direction to the club through a difficult 12 months. All these people are volunteers who give up their time out of a passion for Suburbs and we should be very grateful for the work they do.

Our Club Manager Kate Hillier-Cook also did an exceptional job in her second year in the role. You could not imagine a more testing set of circumstances than those created by the Covid pandemic and Kate coped brilliantly with many challenges and complications. At the beginning of the season we anticipated a big potential financial loss for the club, but amazingly by the year end we had produced one of the biggest surpluses in the club's history while still providing excellent services to our members.

This was my last season as Chairman. When I accepted the role four years ago, I indicated I would step down after our 50th anniversary season and I am now doing so. I am pleased to report that both governance and management of the club are in great shape and that over that four year period we have been able to build up some financial reserves for the first time in the club's history.

As I leave, I should also note that the Ken Maunder Park Community Trust is conducting a feasibility study over the winter months to inform the future direction of any building and facility development at Ken Maunder Park. The club is heavily involved in this study and it will be interesting to see what options emerge.

Enjoy the winter and best wishes to all club members for what I am sure will be another great season in 2022-23.



Season Highlights

50th Celebrations

Wow what a year in which to hold our 50th Celebrations! Unfortunately, Covid did have an impact and a number of events were adjusted, cancelled or delayed as the club worked around the Covid restrictions. However as always, Suburbs members grasped the opportunities as they arose!

50th Anniversary Cricket Games

Key 50th Celebration events, included some spectacular cricketing prowess on the field with two significant games occurring on Sunday 6th March where the Chairmans XI vs Presidents XI took place on the number 1. With the Junior Coaches vs Junior Coaches on the number 2. Match Reports from both games are shown below:

Match Reports

It was a long time in the planning, and it very nearly didn't happen as Covid wreaked havoc and players withdrew right, left and centre. But we got there and on Sunday 6 March some of Suburbs finest took the field to take part in the inaugural Chairman's X1 (Syd's Sloggers) vs Presidents X1 (Youngy's Yahoos) match to celebrate 50 years of Burbs cricket at the Ken. The teams were stacked with talent – two test players, three Auckland Over 60 reps, two Auckland over 50 players, five current premier players and plenty of other gummers. As I walked out to toss I think I heard Ajaz saying that he wouldn't be able to take 10 wickets today as the Chairman's batting line up looked to strong.....

Despite Chris Lee predicting that the President's X1 would be too strong (so little faith) in a huge upset the Sydney's Sloggers came out on top. Batting first they posted an imposing 149 with some of the batting highlights being

- Tiny (Brett Mathers) stroking his way to an elegant 25 and looking like he could still play for NZ Under 19s if he forged his birth certificate
- Almo (Richard Kane) calling for an 'angel life' after being stumped first ball and scoring an immaculate 22 in his second innings
- Doggie (Chris Lee) bringing home the innings with a hard hit 27
- Luke Devereaux hitting a huge six the only one of the day I think
- Bongo (Scotty Warren) looking good for his 17 but then going out to Simmo (how could you)
- Syd reinforcing his reputation as the greatest slip driver of all time by piercing a seven man cordon first ball

In the field the Presidents looked sharp with the main highlights being

- Youngy and Cyril proving the art of leg spin didn't die with Warnie (too soon?) by both landing googlies
- Ajaz turning the ball so far no-one could even snick it
- Simmo and Woodsy both proving dribbly medium pacers are hard to hit and going for 3 and 4.5 an over respectively
- JV and Reags doing the opposite with JV going for 33 off 3 (it's true JV check the scorebook) and Reags bowling his usual collection of head high wides (how hard is it to land it Tim)
- Cyril providing the fielding highlight by running in a circle then falling over when the ball was nowhere near him!

150 was always going to be a challenging total and when the Devereaux family had an on field reunion it got harder. There were still some nice batting moments with

- Wheels (Greg Arnold) stroking the straight drive of the day
- Reags whacking it all over the place for a great 29 (glad he didn't get to face that last over as 6 x 6 from Almo's bowling could have been on)
- JV making up for his bowling with an elegant 20 before being spectacularly run out by Tiny in his 2nd innings
- Woodsy giving new definition to using the crease with an endless soft shoe shuffle as he got his 19 – stand still boy
- Lyally going out to a dodgy LBW from Doggie what would they say in Harefield....

In the field the Chairman's X1 was on fire with

- Sam Devereaux showing what real opening bowling looks like with a fiery opening spell
- Bill Devereaux then showing that guile can be just as effective as pace by getting Simmo and Rusty in consecutive balls to be on a hattrick
- Jarrod from Cricket Express making his day and ruining Youngy's by bowling him for a duck
- Luke Devereaux taking a great catch in the deep to get rid of Ajaz and give Syd his first international wicket
- Bongo managing two stumpings in one over off Almo
- Doggie taking a great diving catch at point 3.2 on Richter scale

So a comprehensive victory for the Chairman's X1 – see you again next year Reece. Actually, probably the best performance of the day came from the Cook family (Andrew, Simon and Kate) and the other workers (Richard Murray, Natalie Nelson and Cameron Spick) on the BBQ, Bar and scorebook so huge thanks to them and all other workers for making it such a great day.



On the number 2, the Junior Coaches were also playing, which was a great way to encourage the youngsters along to cheer them on, that and with the opportunity for a BBQ and Tegel Sausage sizzle and they couldn't be stopped!



Match Report

Part of our 50th Anniversary celebrations included a volunteer coaches game held on the number 2 whilst the old boys game took place on the number 1. This was incredibly well received by those who participated in it, in fact it was enjoyed so much that it's been requested as an annual event henceforth. The teams were made up of junior club volunteer parents (coaches, umpires, managers) plus some of our talented teenagers filling in the gaps where Covid had side-lined a few. The skill level was varied which added to the enjoyment giving the game an exhibition quality rather than anyone taking things too seriously. I doubt the scouts watching would have been overly excited, however there were a few standouts good and bad. Most notably the wicket keeping and captaining from Ashwin Ranchhod and the man of the match performance by Brij Shah whose spin bowling action looked more like that of an orchestral conductor before he closed the game peppering the boundary with some mighty hits leading his team to victory. At the other end of the performance spectrum were Ryan Hibberds command of the leg side wide, Paul Rowes 'spin bowling' but possibly worst was the sight of Suburbs Premier Coach Waiji wicket keeping halfway to the boundary with a baseball mitt - still not sure why when we have access to keeping equipment but who was I to question our prem coach. Everyone was a great sport though and we appreciated the vocal crowd turnout. Special thanks to our game volunteers Adele Winstone in the forever underappreciated scoring role and Vipin Bajaj umpiring in official kit plus the groundskeepers for risking us hackers on the grass wicket. Looking forward to next year already.



Junior Prizegiving/Fun Day Event

A Family Fun Day was planned for our Junior Club, which initially had to be cancelled, it was therefore adapted and created a whole new Junior Prizegiving format. Held outdoors, with the sun shining and a number of special activities which included the opportunity to check your speed with our newly purchased bowling radar gun, our Junior Club sponsors Glovers creating a Frisbee golf challenge plus a highly successful sausage sizzle run by our Australian Youth Tour group fundraising.

As our Junior Club has increased in numbers so much in recent years, this format, created out of necessity, was so successful that we will now run our Junior Prize Giving's in future years — weather permitting! Thanks to Adi Ashok and Sam Cook for presenting the awards.



Suburbs Masters

A great turnout for the Suburbs Masters that was held at Helensville Golf Course. Playing Ambrose this competition offered an opportunity for all to shine! Congratulations to Doug Cowie's Auckland Cricket team – ably assisted by Jarrod Wrigley and son (Eli) from Cricket Express who were the winners on the day.

Special congratulations to Ryan Hibberd for winning the Kookaburra Closest to the Pin and to Malcolm Greenstreet for winning the longest drive with a cricket bat on the Cricket Express hole!



Commiserations were offered to the Cook Family team, who were none the less happy with their endeavours and the booby prize pack!

To the delight of all, halfway around the course light refreshments were served at the Tegel Sausage Sizzle - ably manned by Kevin Barry and Kate Hillier-Cook. Whilst Nicole Bassett and Ginny Barry enjoyed tearing up the fairways with the bar golf cart!



SNLCC Book and Merchandise

A historian to the bone, Andrew Eade has written a fascinating and enjoyable book detailing the history and some of the amazing stories of the club over the last 50 years, this was a huge endeavour and very much appreciated by the club – the cover of which is shown on the front cover of this Annual Report.

And to round off the 50th year, working with Cricket Express (thanks so much to Jarrod for all his help) a range of 50th Merchandise was produced, everything from golf towels to T shirts and drink bottles.

We should highlight that there are still copies of the book and merchandise for sale if anyone is interested.

50th Celebration Dinner Dance

This one event that was just too difficult to produce during the Covid Lockdown period, was the high-profile dinner dance planned to take place in the Indoor Centre. This event has been delayed and is now scheduled for Saturday the 29^{th of} October, so please all add it to your diary. A great excuse to extend the celebrations just a little bit longer!

SNLCC would like to offer it's thanks to all our wonderful partners who supported us as 50th Anniversary Sponsors

Gold Partners











Bronze Partners





Premier Team takes out the Richard Jones One Day Championship

One of the unexpected consequences of Covid-19 was that our Premier team found themselves in a strange situation for the 2021-22 season. The summer before they had won the prestigious Hedley Howarth Two Day Championship, but at the same time came 8th in their section of the Jeff Crowe One Day Championship. When Auckland Cricket had to redesign the competition structure for a shorter season in 2021-22, they chose to discard the Two Day competition altogether for one season. This meant that our Premier team had to content itself with a season where they only played the weaker teams in the minor One Day Championship. While this was disappointing, they rose to the challenge and totally dominated the competition up to Christmas. Three quick losses in the New Year put the team under some pressure, but they rallied to earn a place in the final against Grafton who they had already beaten twice during the season. In a strong performance they once again dominated Grafton and on a turning wicket Dane Watson proved the match winner taking 7 for 23 to ensure Suburbs will compete in the top division of both the Two Day and One Day competitions next summer.



Ajaz Patel makes cricket history

One of the most special things about a cricket club is watching a young talent develop through the junior ranks and then progress through to higher honours. Suburbs has always taken great pride in developing such players and over the last two decades we have been delighted to have played our part in the journey of so many Black Caps.

Ajaz Patel came to the club as a young teenager from Avondale College and impressed as a left arm medium pace bowler working his way up to our Premier team and representing Auckland at an Under 19 level. Then in a pivotal moment he chose to change to left arm spin bowling and over the next 10 years honed his new craft. Unfortunately to get his opportunity at First Class cricket he had to leave Auckland and go to Central Districts so he could no longer

play for Suburbs, but he remained a frequent visitor and this season even played in our Chairmans vs Presidents match in March.

But it was three months earlier in December 2021 when Ajaz made cricket history taking 10 wickets in an innings in the second Test match against India at Mumbai. He became only the third player in over 150 years of test match history to achieve this feat and it couldn't have happened to a nicer guy. Ajaz – your club salutes you.



Sound financial management allows club to grow

It is probably not the usual sort of thing to talk about in season highlights, but the club's financial performance through a really challenging season is definitely worth noting. In October things looked very grim with the whole season in doubt, registrations low, gaming grant income frozen and Auckland Cricket reviewing its foundation Club is the Hub grant. The Executive Committee ran several budget forecasts and they were all grim.

As it turned out though the season got underway, registrations recovered and through a mixture of strong cost control and innovative fundraising Suburbs was able to turn the tables and have a strong financial year and return a healthy surplus despite the problems caused by Covid.

The support offered by the government, combined with the gaming industry bouncing back quicker than expected played a significant role in this result. But so did the hard work of our Club Manager Kate, Club Treasurer Chris Woods and the Executive Committee.

This has been a trend over the last four years and the club is now in a position where we have an appropriate level of financial reserves for the first time in our history.

SNLCC Premier Reserve Women playing on the number 1

As the quality of our women's cricket goes from strength to strength, so does it's prominence within the cricketing calendar. Early this season, SNLCC requested that Auckland Cricket prioritised our Premier Reserve Women's games ensuring that at least two games were played on the Number 1 wicket at Ken Maunder Park during the 2021/22 season.

Plenty of supporters were delighted to see the team take to the pitch in a winning fashion. Their 12th February game played against the Mangere Pukapuka Cricket Team resulted in a win, with SNLCC scoring 164/7 off 35 overs against the oppositions 96/9 off 35 overs. Particular success went to Laila Jeeru for 48 runs and Anika Tauwhare for her 52*



HONORARY OFFICERS

PRESIDENT	A.COOK		
DEPUTY PRESIDENT	R.YOUNG		
VICE PRESIDENTS	M. OXLEY	G. ROSS	K.BARRY
	J.BELL	D.LYALL	S.WARREN
	K.PENK	K.GEANEY	G.CROOKS
	M.SIMMONS	J.LAMBARTH	D.BRAID
	G.RUDOLPH	S.GILLESPIE	C.WILLIAMS
	B.MATHERS	S.GUPTILL	J.VUJNOVICH
	D.ECKFORD	R.YOUNG	
AUDITOR	R.HICK		

LIFE MEMBERS			
PRE-AMALGAMATION	S. DAVISON		
POST AMALGAMATION	1975 C. ADAMS 1987 R. SOUTHGAT 1990 L. LAINCHBUR 1992 Mrs B. HOWA 2006 D. SIMMONS 2012 A. EADE 2021 J.NOLEN	Y 1992	A. PANTHER I. DONNELLY B. HOWARD J. WORRALL R. HICK A. COOK
ROLL OF HONOUR	E. BENTON S. DELL A JONES R KEALY B. NORMAN A. RICHARDS E. THOMPSON R. WILLIAMS	J. BINDON R. DUNNE W. HEARD M. LEWIS E. PARSONS B SORENSON C.WRIGHT	V. BROOKER R. GIBSON K. KEALEY E. MARINOVICH W. PUTT Mrs B. STOCKWELL P. GUPTILL

EXECUTIVE COMMITTEE							
CHAIRMAN, ACA DELEGATE	ANDREW EADE						
SECRETARY/CLUB MANAGER	KATE HILLIER-COOK						
TREASURER	CHRIS WOOD						
MEMBERS	RUSSELL HEWAGE	MICHAEL BARRY					
	JAMES NOLEN	MALCOLM GREENSTREET					
	CHRIS WOOD	NICOLE BASSETT					
	LOGAN McDOUGALL	TIM ELLIOTT					
	CHANDRA PATIL						

KEN MAUNDER PARK DEVELOPMENT	ANDREW EADE
	KATE HILLIER-COOK

JUNIOR COMMITTEE

CHAIRMAN CLUB MANAGER / SECRETARYBRENDON MUIR
KATE HILLIER-COOK

GRADE CONVENORS

MIDGETS KATE HILLIER-COOK **YEAR 3 & 4** RAM NATARAJAN **UNDER 10** RYAN HIBBERD **UNDER 11 ANDREW BARDEY UNDER 12** STEVE PICKETT **UNDER 13** MARK HOOPER **UNDER14 BRENDON MUIR UNDER 15 NATALIE NELSON YOUTH GRADES PAUL ROWE**

CLUB OFFICIALS

CLUB MANAGER KATE HILLIER-COOK
YOUTH DEVELOPMENT MANAGER HAMENT KASANJI
JUNIOR DEVELOPMENT MANAGER RYAN HIBBERD

PREMIER SQUAD COACH MUHAMMAD WAJIHUDDIN

SENIOR TWO DAY GRADE COACH
WOMENS CRICKET
JUNIOR & SCHOOLS COACHING
HEMANT KASANJI
TREVOR PAYLE
SAHIL MEHTA

MIDGETS TREVOR PAYLE

PREMIER GRADE SCORERIAN DONNELLY/BILL DEVEREAUX

BAR STAFF MADDIE FALEAANA

REPRESENTATIVE HONOURS

NEW ZEALAND BLACK CAPS

MARTIN GUPTILL

KYLE JAMIESON

AUCKLAND ACES SEAN SOLIA

MARTIN GUPTILL KYLE JAMIESON BEN LISTER ADITHYA ASHOK

SNLCC Partners

The club members and Executive Committee would like to thank the following sponsors and charitable trusts for all their support during the 2021/22 season











K3 CONSULTING ACCOUNTING





















PART TWO AWARDS & PRIZEGIVINGS

SNLCC Cricketer of the Year Awards

MARK ELLIOTT MEMORIAL CUP SENIOR AWARD MICHAEL BARRY

ANDREW EADE CUP WOMENS AWARD ANIKA TAUWHERE

I. PEACH CUP EMERGING PLAYER AWARD DHRUV PATEL

MAX LEWIS MEMORIAL CUP YOUTH AWARD ANIKA TAUWHERE

JIM FAWKNER MEMORIAL CUP JUNIOR AWARD JAY TOPIWALA

CHAIRMAN'S CUP SENIOR TEAM AWARD PREMIERS

GLOVERS AWARD JUNIOR TEAM AWARD U10 MARTIN GUPTILL

COOK FAMILY CUP JUNIOR COACH OF THE YEAR MILS PATEL

Senior Club Trophies

SKELLON SHIELD MOST WICKETS SAM COOK & SAM DEVEREAUX

ALF LEWIS CUP MOST RUNS ISHAAN KATHAIT
BRAD WADSWORTH MEMORIAL MOST KEEPING DISMISSALS TRISTAN PAYLE
BELSHAM CUP CLUB SPIRIT LUKE DEVEREAUX

CHRIS DORNAN MEMORIAL CUP IDEAL SUPPORTER KEVIN & GINNY BARRY

UNDERWOOD CUP IDEAL NON-PLAYING MEMBER BRENDON MUIR **CAHILL SHIELD IDEAL MEMBER** MICHAEL BARRY PRESIDENTS CUP **OUTSTANDING SERVICE** ANDREW EADE **CRAIG GIBBONS MEMORIAL BEST PERFORMANCE** DANE WATSON **COLIN ADAMS CUP** GRADE PLAYER OF THE YEAR **OVICK SAMAD** JOHN WATSON MEMORIAL CUP ONE DAY PLAYER OF THE YEAR UPINDERA KALRA SNLCC 20/20 CUP T20 PLAYER OF THE YEAR **NEIL RODRIGUES**

HAIRY GOAT CLASSIC COCK UP LOGAN MCDOUGALL

HOLE IN THE BAT PREMIER COCK UP DANE WATSON

SENIOR TEAM AWARDS

TEAM PLAYER OF THE YEAR MOST IDEAL TEAM MEMBER

Premiers (John Reid Cup)

Premier Reserve (Johnston Cup)

Premier Reserve Women's

Divyanshi Chauhan

Zarah Samadi

Tejas Patel

Logan McDougal

Tanisha Ali

MOST IMPROVED

Premier Reserve Women's Open Rachel Charles Marleone Schalkwyk

TEAM 3rd grade Phantoms 3rd grade SNLCC Squad 4th grade Kiwi Lions 5th grade SNLCC Squad

7th grade BCB 7th grade Chalky's 11 7th grade SNLCC Squad 7th grade United 11

One Day 1A TCs

One Day 2A Greenview Stars One Day 3A Desi Hunterz One Day 3B V Chaos Lagaan

One Day All Stars

One Day Fearless Falcons One Day SNLCC Strikers One Day 4A Supernovas

T20 Brown Caps T20 All Greens

T20 Auckland Boys T20 Hot Wings **T20 Knight Warriors** T20 Noobs 11 T20 Past Players

T20 Predators T20 SNLCC Squad

PLAYER OF THE YEAR

Satpal Uppal **Tushar Bhowmik** Sumudu Maturata Shubham Bokil No Award **Ovick Samad** Paul Ames

No Award

No Award Sohel Malek Amit Wadhera **Chirag Patel** Mohammed Suhail **Taranvir Singh** Pandu Chilkoori

Upinder Singh Campbell Harding Deason

Tyler Martin (Most Ideal)

Zeeshan ul hasan No Award No Award **Neil Rodrigues** Mayank Aggarwal **Gordon Armstrong** Aryan Pandu Shubham Bokil

Antony Harris (Most Valuable)

Khalyd Baloch No Award No Award Sandeep Reddy Akash Sharma Nick Richards Sumeet Sharma Luke Smarden

MOST IMPROVED

MOST IDEAL TEAM MEMBER

Keval Mavi

Daniel Winstone

Haamid Patel

No Award

No Award

No Award

Adil Patel

No Award

Ishpal Singh

Tanmay Vaidya

Nirmal Racherla

Jaideep Lakhani

Player of the Year (joint)

Mohammad Umair

Farrukh Dad

Nick Watson

Sithum Amarasinghe

Junior Team Awards

PLAYER OF THE YEAR TEAM Yr3 Ajaz Patel

Yr3 Jimmy Neesham Yr3 Martin Guptill Yr4 Michael Barry Yr4 Jimmy Neesham Yr4 Martin Guptill Yr4 Jeet Raval

Yr4 Kyle Jamieson Yr 4 Adithya Ashok U10 Ajaz Patel U10 Jeet Raval U10 Jimmy Neesham

U10 Martin Guptill

U11 Sean Solia

U11 Jeet Raval U11 Michael Barry U11 Martin Guptill

U11 Girls Red U11 Girls Green Kahaan Sonara Sophia Kieman Liam Tait **Nathan Hawkins** Veer Khanwalkar Arvan Wadhera Dharun Ramselven Mihir Tala Yasaar Shaikh Aaryan Kuriyan Ageel Hamza Benjamin Boniface Lachlan Clubb Arin Bandopadhyay

Vivaan Bajaj George Psaradelis Aarav Panai Ed Brown Aaryan Bhonsale **Daniel Harrison Timothy Hydes** Jaithra Maru Willoughby Wheldale Vincent Nikoro Jay Topiwala Nathan Hill

Xander Hibberd

Theo Hall

Oscar Lines **Xavier Pearson Shrey Patel** Aaryan Ganu

Isabel Gatland (most Ideal)

Sahana Raghuraman

Baxter Keegan

Ayaan Bhatia Arva Dixit

Ahilesh Elankeeran Jake Russell

Mahibah Kamran Lilly Jamieson

TEAM

U12 Reece Young T20 U12 Micheal Barry T20

U12 Jimmy Neesham T20

U12 Martin Guptill T20

U12 Sean Solia T20

U12 Ajaz Patel LO30

U12 Jeet Raval LO30 U13 Michael Barry T20

U13 Reece Young T20

U13 Martin Guptill LO30

142 Carr Calla 1020

U13 Sean Solia LO30

U13 Girls

U15 MW Jimmy Neesham

U15 MW Martin Guptill

U15 MW Michael Barry

U15 SS Jeet Raval

U15 SS Sean Solia

U16 Girls

U17 MW Martin Guptill

U17 MW Sean Solia

U17 MW Jeet Raval

U17 Summer Series

PLAYER OF THE YEAR

Krish Reddy

Fred Luff Isaac Hydes

Louis Walter Vendant Vijan Aniq Hamza

Shlok Malhotra No Award No Award Liam Ireland

Yug Sharma

Maiah Rama (MVP)

Dylan Sauvarin

Matthew Tegg Ryan Cunningham

Goonj Mehta Mohit Kandpal Yashvi Trividi

Mohammad Hamza Jaskaran Sandhu

Nathan Ellis Daniel Winstone

MOST IMPROVED

Aarnav Kranthi

Felix Criado-Sors Krusche

Dwayne Vas John Van Houten Isaac Pickett Ayush Badal Sharvesh Ganesh

No Award No Award

Aaditya Deshwal Izaak Van Niekirk

Khloe Hooper (most ideal)

Shiv Patel

Ashton Thompson

Dhruv Patel Runako Halligan Mohammad Hamza

Tamana Nassery (most ideal)

Kieran Archer No Award Vivek Doddi Xavier Curin



Jay Topiwala being presented with his award as Junior Player of the Year, by Andrew Cook, Club President

At the Cricketer of the Year Dinner

PART THREE SENIOR STATISTICS & REPORTS

Premier Team Report

Like with most things recently Covid had a big impact on the 2021/22 season. We saw a delay to the start of the season and the usual preseason time we usually had vanished. This made for a unique situation in that we only had 2 weeks together to get ourselves fully prepared to hit the ground running, with a very clear goal of wanting to win the One-day competition and get promoted back up to Top 8.

With only a handful of games before the Xmas break and with the added benefit of having our Aces players around we started the season strongly and went into the break unbeaten. A notable performance was new recruit Nathan Fletcher blasting 82 in his first bat for the club.

There was definitely some Xmas/New Years hangover after the break where we had a bad run dropping a few games in a row. Through that we were still showing glimpses of what was there, none more so than Tejas Patel hitting 123 against Kumeu to nearly win the game for us on his own. This was particularly special as it was Tejas' first primer hundred and fortunately for us not the only one he would go on to score in the season.

After a few hard truths we came out with a renewed mindset to get the season back on track. Enter Steve Martin who decided to go on this absolute blitz of scoring runs highlighted by an unbelievable 158 against Ellerslie. This was a joy to watch as he sent it to all parts of the ground. The bowling group was also doing a fantastic job with the wickets being shared around the group. Special mention to Luke Devereaux who bowled some crucial and match turning spells throughout the competition. Given the ball and always asked to bowl the hard overs he stepped up and delivered every time.

With things back on track we started putting up some strong numbers with Tejas hitting his second hundred, 110* against Papatoetoe and George Hanham 111 against Waitakere. So we had booked our spot in the final against Grafton who throughout the season we had beaten twice in the round robins, but we would have to win in their backyard which is never an easy feat. Add to that the unusual amount of rain that fell in the week building up meant we would also have to win on a pitch not conducive to high scoring games. We batted first and managed to put up a total of 177. This was largely thanks to Sean Solia anchoring the innings then "Fletch" chiming in at the end to give us what we thought was a reasonable total.

We couldn't have started any better with the ball with Carl Brungar taking a wicket 3rd ball off the innings then unfortunately having a chance go down off the 4th. (Oh, what could have been Carl). Grafton then started to build some partnerships and the game was evenly poised at 52-2. As they say champions always step up in the big moments and none more so than Dane Watson. In the space of 20 balls he completely turned the game, finishing with 7-23 and delivering us that finals win.

As always there is so much support given to the team throughout the year so I would like to say thank you to all the volunteers and supporters who always give so much of their time to help the team. To VJ and Chalky every year you produce one of the best pitches in Auckland and this time round was no different, thank you for all the hard work you put in especially around giving us practice wickets during the week. Lastly a big thank you to Wajih, coming into a couple for your first year as coach is never an easy task but thank you for all your efforts and dedication running the group.

Let's do it all again next year.

Michael barry Premier Captain



Premier Team, winners of the Richard Jones One Day Championship

Batting

Player	Inn	NO	HS	Runs	Ave	Cat	St	100's
Michael Barry	17	4	85*	577	44.38	4		0
Steven Martin	18	3	158	561	37.8	4		1
Tejas Patel	19	3	123	514	32.13	17		2
Nathan Fletcher	17	2	84	432	28.8	7		0
Tristan Payle	16	0	95	416	26	23	5	0
George Hanham	8	3	111*	237	47.4	6		1
Sean Solia	4	0	107	207	51.75	4		1
Shikhar Verma	9	2	43	132	18.86	5		0
Luke Devereaux	10	4	37	126	21	9		0
Dane Watson	6	1	29	58	11.6	6		0

Player	Inn	NO	HS	Runs	Ave	Cat	St	100's
Lithira Fonseka	4	1	33	53	17.67	2		0
Carl Brungar	6	5	23*	53	53	5		0
Samuel Devereaux	7	3	22	36	9	9		0
Reece Young	1	0	25	25	25			0
Kevin Gattu	1	1	24*	24	-	6		0
Adi Ashok	1	0	16	16	16	1		0
Mitchell Murray	2	0	9	12	6	4		0
Anas Patel	2	0	8	10	5	1		0
Sam Cook	3	2	3*	3	3	3		0
Ben Lister	1	1	1*	1	-	2		0
Lee Clough	1	1	0*	0	-	1		0
Vatsal Gajjar	0				-			
Liam Smith	0				-			

Bowling

Player	Overs	Maidens	Runs	Wkts	Ave
Dane Watson	100	6	396	27	14.67
Samuel Devereaux	107	6	511	27	18.93
Carl Brungar	86	7	381	21	18.14
Michael Barry	63	1	301	19	15.84
Luke Devereaux	97	10	415	19	21.84
Sam Cook	39	3	203	10	20.3
Lee Clough	33	1	131	8	16.38
Ben Lister	29	4	103	7	14.71
Mitchell Murray	24	0	117	7	16.71
Adi Ashok	25	7	47	6	7.83
Anas Patel	36	0	176	6	29.33
Nathan Fletcher	23	1	114	3	38
Vatsal Gajjar	27	1	119	3	39.67
Sean Solia	26	3	96	3	32
Liam Smith	3	0	13	1	13
Lithira Fonseka	5	0	33	0	-

Premier Reserve Women Team Report

The 2021/22 season had a slow start for our team, but quickly took off. We started the season with a couple of games in the T20 competition. Our first game was played against North Shore, in which we lost by one run. Despite good efforts in the field including good bowling figures from Kim Fulton, we found ourselves short by 1 run. The following week we came back better and had a successful run chase against Howick Pakuranga. We finished the T20 round 5th in our pool out of 6 teams.

The second half of the season meant the start of the 35 over round, and despite a few losses, this half of the season remained a standout for the team. In early February, we played on the number 1 pitch at home, becoming the first ever women's side to do so. In this game, we also happened to secure a significant win against Mangere Pukapuka which included 48 from Laila Jeeru and 52* from Anika Tauwhare.

The next couple of games proved to be a challenge for our team. We struggled particularly in the field against Takapuna, conceding 296. Although we made a good effort chasing, we were still 72 runs short of the win. This run chase did include 55 from Laila Jeeru and 99* from Anika Tauwhare and remained a highlight for the team in terms of our batting efforts. Another challenge was playing Auckland University who sat at the top of the grade. Despite an allround effort with the ball in hand, we only managed to come painfully close to a win against the top side – falling short by 6 runs.

Our challenging run continued with another game on the number one, following a couple weeks of tough losses. However, the mental toughness and resilience of the team leading up to our game enabled us to push through. Playing only our second game on the number one against North Shore, we had a very disappointing start with the bat. However, after a serious team discussion in the changing rooms along with 3-13 from Divyanshi Chauhan, 5-12 from Anika Tauwhare and a determined all-round effort in the field, we managed to defend 95. This game was easily the highlight of the season but was also proof of the team's mental toughness and determination.

We ended the season on a high with a win against Papatoetoe and finished 4th equal (5th on NRR) out of the 11 teams in the 35 over competition. The growth of each team member as individuals and as a collective has been a standout and the biggest highlight. Though this season was a success and a huge step in the right direction, we are eager to continually improve and believe this is just the beginning.

Overall, this season was indicative of the overall growth and development of Suburbs women's cricket. I would like to thank our coach Trevor Payle for his tireless efforts, not only with our training, but for growing us as individuals and a team and driving the vision of the side we are now becoming. Also, a special thanks to team manager Wasi as well as Brad, Mark and my dad Adrian for always being happy to assist us with training, umpiring and scoring.

Thank you also to everyone who has watched and supported us this season.

Looking forward to next season.
Faith Lynch, Premier Reserve Women Captain



Using the Premier Changing Rooms for the first time as the Prem Reserve Women played on the number 1 at Ken Maunder Park

Batting

Player	Innings	NO	HS	Runs	Average	Catches	St	100s
Anika Tauwhare	8	5	99*	283	94.33	4		0
Laila Jeeru	7	0	55	135	19.29	1		0
shahana samadi	8	0	29	92	11.5	7		0
Namra Syed	5	1	31*	67	16.75	1		0
Divyanshi								
Chauhan	8	2	30	58	9.67	3		0
Faith Lynch	7	0	16	46	6.57	2		0
Zarah Samadi	10	1	12	36	4	1		0
Poppy Whitfield	7	1	11*	30	5	4		0
Kim Fulton	2	0	6	12	6	2		0
Swatna Lal	5	0	5	10	2	2		0
Ritisha Pratap	2	0	5	9	4.5			0
Samia Khan	5	2	3*	9	3	1		0
Hetanshi								
Chauhan	1	0	5	5	5			0
Tanisha Ali	3	2	2	2	2	3		0

Bowling

Player	Overs	Maidens	Runs	Wickets	Average
Anika Tauwhare	38	6	112	13	8.6
Divyanshi Chauhan	44	5	147	13	11.3
Poppy Whitfield	33	2	209	7	29.9
Samia Khan	26	5	105	7	15.0
Shahana Samadi	23	0	130	6	21.7
Namra Syed	22	0	100	5	20.0
Kim Fulton	7	0	27	3	9.0
Laila Jeeru	19	1	96	3	32.0
Tanisha Ali	16	0	121	2	60.5
Zarah Samadi	11	0	63	2	31.5
Ritisha Pratap	3	1	7	1	7.0

Premier Reserves Team Report

The 2021/22 season was one that was dominated by Covid above most other things. With another limited pre-season and red-ball cricket being taken off the calendar, it posed a real challenge to the group. But with a new coach came new optimism and the boys were excited to get stuck into a season of white-ball cricket.

With the latest lockdown hitting at just the wrong time, we found ourselves with very little time to prepare for the upcoming season. Especially with a couple of tricky fixtures before the Christmas break, we found ourselves in the position of needing to hit the ground running. Although the season didn't start out how we would have liked, we did manage to get a crucial win against Papatoetoe to kick-start our season.

After the Christmas break we found ourselves with a jam-packed fixture list as the T20 comp started up. With Covid forcing a few players out it saw some opportunities for a few younger faces to come through and put in some good performances as we topped our T20 group undefeated. As a result, we faced the same daunting tasks as the past few years: heading over to Devonport Domain to battle it out in the semis. Unfortunately, the weather played the game into Shore's favour but once again was a good learning experience for the boys.

The extra T20 fixtures did take its toll on the boys with a few disappointing results in the one day comp. With it being a tough fight at the bottom of the ladder the boys knew we would have pick up some crucial wins in order to stay up. We managed to pick up a massive 1 wicket away at Parnell and a win at home to East Coast Bays which saw us get a bit of distance away from Papatoetoe who sat at the bottom of the table going into the last half of the one-day season.

As the Covid absentee's list grew, the challenge of putting performance on the field became a big ask. With a few tough weeks in the middle, we found ourselves in the unfortunate position of needing two wins in our last two games against Papatoetoe and North Shore to keep us clear of any trouble. At Pap the boys found themselves in some deep trouble at 77/6 chasing 260, but two big knocks from Jeremy Majoe (74*) and Anas Patel (76*) saw the boys home. The following week saw the boys saw two experienced boys put their hands up. Shikhar Verma (62) and Sean Playle (68) lead the charge to 191, which proved to be too much for North Shore on the day.

On reflection, the boys put in a great shift in what was another challenging season. With the young core playing more and more cricket together, we were able to see more consistent performances and some really good development which bodes well for the future.

To finish off there's a few people who we'd like to thank. To Kate for all the energy she put into the season, to Vijay for always getting some quality wickets prepared for us each week, and for Chalky for everything you do for the club. I know without any of you guys the season would not have been possible.

With all the positives this season, we do have to send our farewells to one of the Mushki's. Rajdeep has been a regular player in our side for the last five years, putting in many match winning performances every season. As Jimmy moves onto the next chapter in life we wish him all the best and hope to see him flying the ice cream again.

As we sign out on the 2021/22 season, we can only hope that we get back to normality next season. Ressie's Skips, over and out.

Cameron Spick & Logan McDougall, Premier Reserves Captains'

Batting

Player	Inn	NO	HS	Runs	Ave	Ct	100's
Jeremy Majoe	16	2	74*	353	25.21	5	0
Lithira Fonseka	13	1	78*	335	27.92	9	0
Kevin Gattu	15	0	82	296	19.73	11	0
Shikhar Verma	9	0	62	250	27.78	2	0
Logan McDougall	16	2	51	232	16.57	14	0
Rajdeep jimmy Dabhi	16	1	73	234	15.6	9	0
Sean Playle	7	0	68	212	30.29		0
Cameron Spick	13	2	44	177	16	7	0
Sam Cook	8	3	57*	139	27.8	1	0
Anas Patel	7	1	76*	123	20.5	2	0
Karan Banker	4	0	29	82	20.5		0
Steve Martin	1	0	72	72	72		0
Liam Smith	9	4	14	54	10.8	1	0
Aaron Da Costa	6	1	13*	37	7.4	1	0
Parth Tailor	3	0	18	35	11.67	3	0
Luke Devereaux	2	1	32*	34	34	1	0
Vatsal Gajjar	3	1	14	29	14.5	1	0
Lee Clough	7	4	16*	25	8.33	6	0
Daniel Winstone	3	2	18*	23	23	1	0
Samuel Devereaux	1	0	22	22	22	1	0
Tanishq Tailor	2	0	6	11	5.5	1	0
Ankit Dindod	1	0	5	5	5		0
Tushar Bhowmik	1	1	4*	4	=		0
Jay Patel	3	1	1	1	0.5	2	0
Mishaan Doolabh	1	0	0	0	0		0
Jonah Jakkula	1	0	0	0	0		0

Bowling

Player	Overs	Maidens	Runs	Wkts	Ave
Sam Cook	76	6	352	18	19.56
Lee Clough	85	5	362	15	24.13
Rajdeep jimmy Dabhi	103	9	532	13	40.92
Liam Smith	87	2	544	12	45.33
Anas Patel	62	7	259	12	16.6
Lithira Fonseka	22	1	119	7	17
Aaron Da Costa	29	2	126	7	18
Jay Patel	28	2	88	6	14.67
Vatsal Gajjar	29	1	162	6	27
Luke Devereaux	17	3	59	5	11.8
Tanishq Bhatia	3	0	26	3	8.67
Aaron De Costa	10	0	53	3	17.67
Sean Playle	9	2	54	3	18
Tushar Bhowmik	13	0	80	3	26.67
Daniel Winstone	25	0	116	2	58
Mishaan Doolabh	4	0	26	1	26
Samuel Devereaux	9	0	33	1	33
Shikhar Verma	1	0	4	0	-
Laxal	2	0	23	0	-
Ankit Dindod	7	0	51	0	-
Parth Tailor	3	0	20	0	-
Vinit Gajjar	5	0	24	0	-

Full Club Leader Boards 2021-22

While the club still tries to gather full team statistics from all grades each season, it is no longer possible to feature all these team statistics in the annual report as we now have over 70 teams and it is increasingly difficult to get statistics from most teams.

Instead, each year in the Annual Report we are featuring the Leader Boards from all grades as compiled by CricHQ. This approach allows leading performers from Premier, Senior and Junior Cricket all to be displayed together which makes for some interesting reading.

These figures will only be as accurate and complete as the scorecards entered into CricHQ by each team over the season so we hope this encourages teams to enter their full scoreboard. Below we feature all batters who scored 150 or more runs and all bowlers who took 10 or more wickets across the season.

Batting Leader Board Over 150 runs in 2021-22 season

Ishan kathait	*Fearless Falcons*	13	0	132	723	55.6	7		2
Steven Martin	Premier Men	19	3	158	633	39.6	4		1
Michael Barry	Premier Men	17	4	85*	577	44.4	4		0
Amit Wadhera	One Day 2C - Desi Hunterz	12	0	134	561	46.8	3		1
Shlok Malhotra	SNLCC U12B Jeet Raval	16	6	73*	561	56.1	10		0
Tejas Patel	Premier Men	19	3	123	514	32.1	17		2
Shubham Bokil	SNLCC Sunday T20 Squad	16	4	135*	488	40.7	13		1
Campbell Harding-									
Deason	One Day 2C - Supernovas	13	3	83*	486	48.6	11		0
Nikunj Vithalani	*Fearless Falcons*	13	0	86	475	36.5	23	3	0
Upinderpal Kalra	One Day 2C - Supernovas	13	1	94*	465	38.8	5		0
Parthes Patel	One Day 3B - The Hunters	11	0	104	460	41.8	8		1
Suhas Shivamurthy	SNLCC Sunday T20 Squad	19	0	99	436	23	10	2	0
Nathan Fletcher	Premier Men	17	2	84	432	28.8	8		0
Tristan Payle	Premier Men	16	0	95	416	26	23	5	0
Mohit Kandpal	SNLCC U17B MW Sean Solia	21	9	59*	412	34.3	11		0
Ovick Samad	5th Grade Chalky's 11	12	2	80	408	40.8	4		0
Faizan Kapadia	One Day 2A - Greenview Stars	10	0	82	389	38.9	2		0
Simranjit Singh	*Fearless Falcons*	15	6	101*	388	43.1	3		1
Lithira Fonseka	Premier Reserve Men 1	17	2	78*	388	25.9	11		0
Jeremy Majoe	Premier Reserve Men 1	18	2	74*	386	24.1	5		0
Shikhar Verma	Premier Reserve Men 1	18	2	62	382	23.9	7		0
Ripul Bhopal	One Day 2C - Desi Hunterz	13	0	117	375	28.9	14	4	1
Jaskaran Sandhu	SNLCC U17B MW Sean Solia	17	5	72*	367	30.6	8		0
Sumudu Maturata	4th Grade Kiwi Lions	13	2	70	358	32.6	4		0
Xander Hibberd	SNLCC U10B Martin Guptill	10	5	51	351	70.2	13		0
Asif Patel	7th Grade United 11	12	3	64	346	38.4	1		0
Charlie Timmins	SNLCC U12B Jeet Raval	16	8	54*	335	41.9	7		0
Kian Krause	SNLCC U13B MW Sean Solia	10	2	91*	332	41.5	1		0
Kevin Gattu	Premier Reserve Men 1	17	1	82	331	20.7	17		0
Pasan Perera	Sun T20 - Predators	12	2	77*	330	33	5		0
Chirag Patel	One Day 4A - Chaos Lagaan	9	2	112	329	47	3		1
Sean Playle	Premier Reserve Men 1	9	0	101	326	36.2			1
Karan Singh	One Day 2C - Desi Hunterz	14	1	101*	325	25	8		1
Jay Topiwala	SNLCC U10B Martin Guptill	9	6	53	325	108	6		0
Goonj Mehta	SNLCC U15 MW Jimmy Neesham	17	5	50*	325	27.1	5		0
Dylan Sauvarin	SNLCC U15B MW Martin Guptill	21	3	33	312	17.3	8	1	0
Vedant Bhoir	SNLCC Sunday T20 Squad	27	2	52	303	12.1	14	6	0
Aziz Kothiwala	One Day 2A - Greenview Stars	11	1	93*	298	29.8	4		0
Parth Tailor	3rd Grade Squad	15	1	58	296	21.1	8		0
Mihir Patil	SNLCC Sunday T20 Squad	23	5	53*	295	16.4	10		0
Ishaan CHOKSHI	SNLCC U12B Jeet Raval	13	3	60*	295	29.5	1		0
Ishpal singh	One Day 2C - Desi Hunterz	13	5	73*	294	36.8	7		0
Dixant Chowdhary	One Day 2C - Supernovas	13	1	84	294	24.5	5		0
Krish Bhargavaram	SNLCC U17B MW Jeet Raval	13	1	92*	291	24.3	6		0
Liam Ireland	SNLCC U13 SS LO	6	2	92*	288	72	3		0

Niresh kumar									
Subramani	5th Grade Chalky's 11	15	1	60	284	20.3	6		0
Anika Tauwhare	Premier Reserve Women	8	5	99*	283	94.3	4		0
Adil Patel	One Day 2A - Greenview Stars	10	2	61*	278	34.8	1		0
Asif Kapadia	One Day 2A - Greenview Stars	11	1	72*	276	27.6	3		0
Prashant Mishra	5th Grade Chalky's 11	14	2	84*	265	22.1	2		0
Krishna Patel	SNLCC U15 MW Jimmy Neesham	17	3	68*	264	18.9	8		0
Ashish Shah	One Day 3B - The Hunters	11	0	58	263	23.9	7		0
Murray Merai	One Day 1A - TC's	9	0	66	261	29	6		0
Aarnav Kranthi	SNLCC U12B Reece Young	10	5	40*	258	51.6	2	2	0
Aniq Hamza	SNLCC U12B Ajaz Patel	10	5	39*	255	51	6		0
Aryan Mistry	SNLCC U10B Martin Guptill	10	7	38	249	83	1		0
Jatinkumar Patel	*Fearless Falcons*	12	0	45	248	20.7	3		0
Dhruv Patel	3rd Grade Squad	9	3	109*	242	40.3	2		1
Burhan Rajkotwala	5th Grade Chalky's 11	14	0	57	242	17.3			0
Wishwa									
Amaradiwakara	4th Grade Kiwi Lions	11	2	80	238	26.4	3		0
George Hanham	Premier Men	8	3	111*	237	47.4	6		1
Logan McDougall	Premier Reserve Men 1	16	2	51	232	16.6	14		0
Ashton Thompson	SNLCC U15B MW Martin Guptill	14	5	59	231	25.7	8		0
Willoughby Wheldale	SNLCC U10B Jimmy Neesham	10	5	40*	230	46	3		0
Xavier Pearson	SNLCC U11 Jeet Raval	9	3	49*	229	38.2	6		0
Rajdeep jimmy Dabhi	Premier Reserve Men 1	14	1	73	227	17.5	8		0
Sithum Amarasinghe	4th Grade Kiwi Lions	14	0	39	226	16.1	3		0
Arian Patel	5th Grade Squad	12	1	92*	226	20.6	8	1	0
Aziz Patel	3rd Grade Squad	21	3	58*	224	12.4	2		0
Varshik Nathu	One Day 1A - TC's	8	5	62*	223	74.3			0
Mohamed Shifaz	4th Grade Kiwi Lions	4	2	100*	220	110			1
Mohammed Suhail	ALL STARS AUCKLAND	11	1	50	217	21.7	5		0
Sharvesh Ganesh	SNLCC U12B Jeet Raval	12	6	51*	217	36.2	6		0
Rubal Singh	3rd Grade Phantoms	10	0	42	211	21.1	4		0
Farrukh Dad	5th Grade Chalky's 11	14	1	37	210	16.2	9		0
Sean Solia	Premier Men	4	0	107	207	51.7	4		0
Falgun Patel	One Day 4A - Chaos Lagaan	9	1	61	203	25.4	5		0
Matthew Tegg	SNLCC U15B MW Martin Guptill	19	3	53	203	12.7	16	4	0
Kanwal Sandhu	3rd Grade Phantoms	12	1	54	202	18.4	3		0
Vyom Barot	SNLCC U13 MW Jimmy Neesham	8	3	48*	200	40	5		0
John Cope	SNLCC U13B MW Sean Solia	12	3	52*	200	22.2	5		0
Krish Reddy	SNLCC U12B Reece Young	10	4	30	197	32.8	6		0
xavier curin	SNLCC U17B MW Jeet Raval	15	4	54	197	17.9	1		0
Cameron Spick	3rd Grade Squad	15	3	44	195	16.3	10		0
Shrey Patel	SNLCC U11 Michael Barry	8	1	36	193	27.6	4	5	0
Piyushkumar Patel	*Fearless Falcons*	13	3	45*	192	19.2	2		0
Prashant Trivedy	One Day 1A - TC's	7	1	48	192	32	3		0
Jaypal Chouhan	One Day 1A - TC's	6	3	63*	191	63.7	3		0
Pratik Kachhala	5th Grade Chalky's 11	12	3	55*	190	21.1	7		0
Hamish Nelson	5th Grade Squad	12	2	31*	188	18.8	3		0

Dev Darji	SNLCC U12B Jeet Raval	14	2	35*	187	15.6	10		0
Brij Shah	One Day 4A - Chaos Lagaan	9	1	62	186	23.3	6		0
KARTIK LAL	5th Grade Squad	12	1	60	184	16.7	1		0
Afrar Ahamed	7th Grade United 11	12	1	42	184	16.7	2		0
Sunil samant	One Day 4B - SNLCC Strikers	4	0	66	179	44.8	1		0
Vedant Vijan	SNLCC U12B Sean Solia	9	4	35	177	35.4	2		0
Dasitha de Silva	4th Grade Kiwi Lions	9	3	53*	175	29.2	2		0
Paul Ames	7th Grade Squad	10	2	42*	175	21.9	3		0
Maanov Bali	SNLCC U17B MW Sean Solia	11	2	40*	175	19.4	3		0
Nemi Shah	SNLCC U12B Sean Solia	10	3	34*	174	24.9			0
Aryan Patel	SNLCC U12B Ajaz Patel	9	1	28*	173	21.6	7		0
Karan Kumar	One Day 2C - Desi Hunterz	11	3	38	169	21.1	6		0
Nate Russell	SNLCC U10B Jimmy Neesham	9	1	46	168	21	5		0
Parshant kumar	One Day 2C - Desi Hunterz	10	3	50*	167	23.9	8		0
Smeet Shah	SNLCC U15B MW Martin Guptill	15	1	42	167	11.9	15		0
Vikrant Raghuvanshi	Sun T20 - The Strivers	8	2	52*	166	27.7	2		0
Gautam Kondagari	Sun T20 - Knight Warriors	7	1	51*	163	27.2	3	1	0
Manna Bains	3rd Grade Phantoms	10	0	74	162	16.2	2		0
Aidan Ranchhod	SNLCC U10B Martin Guptill	8	6	28	162	81	2		0
Keenan Wilson	SNLCC U12B Martin Guptill	10	1	36	162	18	2		0
Smit Halvawala	*Fearless Falcons*	12	2	28	161	16.1	4		0
Shehbaz Munshi	One Day 2A - Greenview Stars	8	0	82	161	20.1	2		0
Salman Patel	One Day 2A - Greenview Stars	11	1	51*	160	16	5		0
Luke Devereaux	Premier Reserve Men 1	12	5	37	160	22.9	10		0
SRK Patel	One Day 4A - Chaos Lagaan	9	3	43*	159	26.5	1		0
Liam Ng Shiu	SNLCC U15 MW Jimmy Neesham	12	4	28	159	19.9	7		0
Prateek Bajpai	Sun T20 Past Players	7	3	32*	159	39.8			0
Gordon Armstrong	Sun T20Past Players	7	4	35*	158	52.7	1		0
Tanishq Tailor	3rd Grade Squad	14	0	30	157	11.2	4		0
Sohail Younus	Sun T20 1A - All Greens	7	1	50*	157	26.2	4		0
Dhaval Patel	One Day 4A - Chaos Lagaan	7	1	63	156	26	1		0
Isaac Hydes	SNLCC U12B Jimmy Neesham	10	5	26*	156	31.2	7		0
Amandeep Chandi	3rd Grade Phantoms	13	1	30	155	12.9	6		0
Vincent Nikoro	SNLCC U10B Jimmy Neesham	10	6	30*	155	38.8	2		0
Lochlan Gray	SNLCC U15B MW Martin Guptill	13	8	38	153	30.6	7		0
Roshan Mehta	One Day 1A - TC's	7	0	61	152	21.7	3		0
Bhikho Patel	One Day 4A - Chaos Lagaan	9	1	79*	151	18.9	1		0
Mohammed Riyas									
Abdul	7th Grade United 11	11	2	63*	150	16.7	9		0

Bowling Leader Board Over 10 wickets in 2021-22 season

Player	Team	Overs	Maidens	Runs	Wickets	Ave
Jay Topiwala	SNLCC U10B Martin Guptill	26	6	57	29	2.0
Sam Cook	Premier Reserve Men 1	116	9	555	28	19.8
Samuel Devereaux	Premier Men	116	6	544	28	19.4
Dane Watson	Premier Men	101	6	396	27	14.7
Daniel Winstone	3rd Grade Squad	120	5	576	27	21.3
Tushar Bhowmik	3rd Grade Squad	96	19	341	27	12.6

NA uba mama al Hamana	CNI CC Condon T20 Cound	102	2	C 4 C	2.4	20.0
Muhammad Hamza Luke Devereaux	SNLCC Sunday T20 Squad Premier Reserve Men 1	102 114	2 13	646 474	24 24	26.9 19.8
Maninder Singh	One Day 2C - Desi Hunterz	56	2	474 244	24 24	19.8
Ruchir Gupta	One Day 2C - Desi Hunterz	74	5	290	24	12.1
Lee Clough	Premier Reserve Men 1	118	6	493	23	21.4
Sohel Malek	One Day 2A - Greenview Stars	69	1	493 420	23	18.3
Mohit Kandpal	SNLCC U17B MW Sean Solia	79	11	284	22	12.9
Noah Mead	SNLCC U15B MW Jimmy Neesham	73 78	8	420	22	19.1
Shiv Patel	SNLCC U13B MW Jimmy Neesham	83	4	481	22	21.9
Carl Brungar	Premier Men	90	9	386	22	17.6
Chirag Patel	One Day 4A - Chaos Lagaan	76	6	323	22	14.7
Jay Patel	3rd Grade Squad	107	10	447	22	20.3
Ryan Ghosh	SNLCC U15/17B MW Martin Guptill	54	3	301	21	14.3
Upinderpal Kalra	One Day 2C - Supernovas	79	9	305	21	14.5
Kuldip Rathod	*Fearless Falcons*	54	8	184	21	8.8
Runako Halligan	SNLCC U15B MW Jimmy Neesham	67	4	350	20	17.5
Xander Hibberd	SNLCC U10B Martin Guptill	30	2	109	20	5.5
Ryan Smardon	SNLCC Sunday T20 Squad	81	6	409	20	20.5
Liam Smith	3rd Grade Squad	105	4	620	20	31.0
Parminder Singh	3rd Grade Squad 3rd Grade Phantoms	94	18	289	20	14.5
Satpal Uppal	3rd Grade Phantoms	78	11	269	20	13.5
Piyushkumar Patel	*Fearless Falcons*	68	10	300	20	15.0
Lochlan Gray	SNLCC U15B MW Martin Guptill	62	8	261	19	13.7
Shlok Malhotra	SNLCC U12B Jeet Raval	66	0	278	19	14.6
Kian Patel	SNLCC U10B Martin Guptill	30	2	125	19	6.6
Luke Smardon	SNLCC Sunday T20 Squad	59	3	423	19	22.3
Michael Barry	Premier Men	64	1	301	19	15.8
Jaideep Lakhani	One Day 2C - Supernovas	73	2	380	19	20.0
Parshant kumar	One Day 2C - Desi Hunterz	73	4	274	19	14.4
Sebin Thomas	ALL STARS AUCKLAND	75 75	5	440	19	23.2
Prashant Mishra	5th Grade Chalky's 11	99	6	365	19	19.2
Sajid Samad	5th Grade Chalky's 11	68	1	386	19	20.3
Pulasthi Ranasinghe	4th Grade Kiwi Lions	88	13	379	19	20.0
Luv Sharma	*Fearless Falcons*	61	2	281	19	14.8
Isaac Hydes	SNLCC U12B Jimmy Neesham	27	1	113	18	6.3
Winston Aldred	SNLCC U10B Jeet Raval	21	2	67	18	3.7
Anas Patel	Premier Reserve Men 1	99	7	435	18	24.1
Junaid Pathan	One Day 2A - Greenview Stars	68	1	361	18	20.1
Joshua Jakkula	SNLCC U17B MW Sean Solia	52	4	243	17	14.3
Krish Bhargavaram	SNLCC U17B MW Jeet Raval	69	6	284	17	16.7
Veer Khetan	SNLCC U10B Jeet Raval	30	4	138	17	8.1
Kshitiz Thapar	One Day 2C - Desi Hunterz	73	7	312	17	18.4
Jack Adlam	5th Grade Squad	45	4	220	17	12.9
Abhin Prashar	*Fearless Falcons*	54	4	250	17	14.7
Yann Rowe	SNLCC U17B MW Sean Solia	54	5	188	16	11.8
Nate Russell	SNLCC U10B Jimmy Neesham	25	2	125	16	7.8
Adam Thomlinson	One Day 2C - Supernovas	57	4	217	16	13.6
Rahul Jaswal	One Day 2C - Desi Hunterz	59	3	294	16	18.4
Mekeal Knewstubb	7th Grade United 11	58	7	187	16	11.7
Burhan Rajkotwala	5th Grade Chalky's 11	86	16	240	16	15.0
•	,	-	-	-	-	-

Kamlesh Joshi	5th Grade Chalky's 11	71	3	390	16	24.4
Ovick Samad	5th Grade Chalky's 11	80	5	272	16	17.0
Shashika Fernando	4th Grade Kiwi Lions	70	5	308	16	19.3
Sumudu Maturata	4th Grade Kiwi Lions	79	11	306	16	19.1
Sharvesh Ganesh	SNLCC U12B Jeet Raval	47	2	235	15	15.7
Timothy Hydes	SNLCC U10B Jeet Raval	28	2	117	15	7.8
Felix Daji	SNLCC Sunday T20 Squad	68	1	426	15	28.4
Asif China	One Day 2A - Greenview Stars	57	1	304	15	20.3
Farook Farath	One Day 2A - Greenview Stars	72	1	403	15	26.9
Fawad Tajek	5th Grade Squad	72	6	282	15	18.8
Yogesh Bhoir	5th Grade Squad	29	7	81	15	5.4
Nisala Ratnayake	4th Grade Kiwi Lions	52	5	190	15	12.7
Brij Patel	3rd Grade Phantoms	85	5	303	15	20.2
Gordon Armstrong	Sun T20 Past Players	27	1	155	14	11.1
JT Thaker	Sun T20 - The Strivers	60	1	407	14	29.1
Dhanpal Singh	Sun T20 - Royal 11	48	2	264	14	18.9
Aniq Hamza	SNLCC U12B Ajaz Patel	42	0	213	14	15.2
Krishiv Taneja	SNLCC U12B Ajaz Patel	37	0	206	14	14.7
Shrey Patel	SNLCC U11 Michael Barry	19	2	83	14	5.9
Willoughby Wheldale	SNLCC U10B Jimmy Neesham	29	3	116	14	8.3
Rajdeep jimmy Dabhi	Premier Reserve Men 1	98	7	530	14	37.9
Mohammed Suhail	ALL STARS AUCKLAND	70	2	399	14	28.5
Emad Saif	Sun T20 - Knight Warriors	22	0	121	13	9.3
Neil Rodrigues	Sun T20 - Knight Warriors	22	0	132	13	10.2
Krish Reddy	SNLCC U12B Reece Young	38	0	235	13	18.1
Ishaan CHOKSHI	SNLCC U12B Jeet Raval	37	2	223	13	17.2
Rohan Mittal	SNLCC U12B Jeet Raval	34	0	191	13	14.7
Xavier Pearson	SNLCC U11 Jeet Raval	26	1	153	13	11.8
Shaan Patel	SNLCC U10B Jimmy Neesham	29	2	125	13	9.6
Anika Tauwhare	Premier Reserve Women	38	6	112	13	8.6
Divyanshi Chauhan	Premier Reserve Women	44	5	147	13	11.3
Vatsal Gajjar	Premier Reserve Men 1	88	6	440	13	33.9
Campbell Harding-						
Deason	One Day 2C - Supernovas	86	4	482	13	37.1
Haamid Patel	5th Grade Squad	54	2	283	13	21.8
Charlie Harris	SNLCC U12B Jimmy Neesham	31	2	135	12	11.3
AMOGH KHETAN	SNLCC U12B Ajaz Patel	40	3	177	12	14.8
Aaryan Ganu	SNLCC U11 Martin Guptill	24	1	141	12	11.8
Hrushi Desai	One Day 1A - TC's	39	0	252	12	21.0
Hamish Nelson	5th Grade Squad	39	1	235	12	19.6
samuel wesley	5th Grade Chalky's 11	46	3	224	12	18.7
Wishwa Amaradiwakara	4th Grade Kiwi Lions	77	2	384	12	32.0
William Burrows	3rd Grade Squad	50	9	180	12	15.0
Dylan Sauvarin	SNLCC U15B MW Martin Guptill	31	1	147	11	13.4
John Cope	SNLCC U13B MW Sean Solia	48	0	285	11	25.9
Benji Russell	SNLCC U12B Jeet Raval	42	1	289	11	26.3
Maahir Dixit	SNLCC U10B Martin Guptill	18	1	69	11	6.3
Aadam Hamid	SNLCC U10B Jimmy Neesham	30	0	197	11	17.9
Devansh Chaudhary	SNLCC Sunday T20 Squad	50	1	285	11	25.9
Vivek Doddi	SNLCC Sunday T20 Squad	46	2	294	11	26.7

Bhikho Patel	One Day 4A - Chaos Lagaan	45	0	240	11	21.8
Maithil Shah	One Day 3B - The Hunters	54	3	334	11	30.4
Palak NAYAK	One Day 3B - The Hunters	36	0	277	11	25.2
Varshik Nathu	One Day 1A - TC's	35	1	230	11	20.9
ishan fernando	7th Grade United 11	68	7	236	11	21.5
Prathmesh Patel	5th Grade Squad	48	3	214	11	19.5
Sithum Amarasinghe	4th Grade Kiwi Lions	66	2	255	11	23.2
Aaron Da Costa	3rd Grade Squad	45	4	201	11	18.2
Taimoor ali	*Fearless Falcons*	43	3	213	11	19.4
Khalyd Baloch	Sun T20 1A - All Greens	21	0	144	10	14.4
Maanov Bali	SNLCC U17B MW Sean Solia	49	2	269	10	26.9
Krishna Patel	SNLCC U15B MW Jimmy Neesham	21	0	93	10	9.3
Arjun Gundelli	SNLCC U12B Reece Young	34	1	193	10	19.3
Jacob CLUBB	SNLCC U12B Michael Barry	25	0	172	10	17.2
Muhammed Shah Zaib						
Khan	SNLCC U11 Martin Guptill	20	0	86	10	8.6
Ryan Cyril Sebastian	SNLCC U11 Martin Guptill	23	0	123	10	12.3
Muhammad Bhatti	SNLCC U11 Jeet Raval	20	1	118	10	11.8
Ryder Pearson	SNLCC U11 Jeet Raval	21	1	120	10	12.0
Zaid Malik	SNLCC U11 Jeet Raval	19	1	114	10	11.4
Alijah Bardey	SNLCC U10B Jeet Raval	25	1	140	10	14.0
Eli Phillips	SNLCC U10B Jeet Raval	24	0	130	10	13.0
Brij Shah	One Day 4A - Chaos Lagaan	47	0	234	10	23.4
Falgun Patel	One Day 4A - Chaos Lagaan	56	3	283	10	28.3
Shailesh Patel	One Day 2C - Desi Hunterz	43	4	167	10	16.7
Murray Merai	One Day 1A - TC's	64	6	271	10	27.1
Arshad Basheer	7th Grade United 11	61	3	224	10	22.4
Jugdeep Sidhu	3rd Grade Phantoms	32	4	120	10	12.0

PART 4

CLUB HISTORY & STATISTICS

Club History

Suburbs New Lynn Cricket Club is still relatively young having just finished our 50th season. We were formed in 1972 as a result of the amalgamation of the Suburbs and the Blockhouse Bay - New Lynn Clubs, both old clubs with proud traditions.

In the early years Suburbs New Lynn was based at the Rosebank Road (now Eastdale Reserve) ground. We moved to Ken Maunder Park in the mid-1970's and together with the Western Districts Hockey Club built the pavilion which has been our headquarters ever since. The pavilion was built through club labour, a shining testimony to the commitment of the early members.

For 30 years the cricket and hockey clubs shared Ken Maunder Park with the Lynn-Avon Football Club which had its own separate clubrooms.

In the 1990s Western District Hockey moved its base away from Ken Maunder as all club hockey began to be played on artificial turf. Then in 2010 in a major joint venture between cricket, football and the council the football clubrooms were demolished and replaced with a magnificent indoor training centre to be used by both clubs and the community.

At the same time the cricket clubrooms became home to both clubs and an independent Ken Maunder Park Trust was created to manage both the indoor training centre and the clubrooms.

Playing Success

Through the 1970's and 1980's Suburbs New Lynn fielded strong sides producing many Auckland representatives from whom Hedley Howarth, Geoff Howarth, John Reid, Peter Webb and Stuart Gillespie went on to play for New Zealand.

The club's first 'golden age' took place in the 1980s. We won the Premier Two Day Championship in 1980-81 and then again in 1984-85. In that amazing season Suburbs won the Two Day and One Day Championships as well as the Grosvenor Cup for best fielding team. Suburbs also finished runners-up in the two day championship in 1987-88 and 1990-91.

The second 'golden age' arrived in the late 2000's. In the 2008-09 season for the first time in 25 years the club won the Hedley Howarth Trophy for the Premier Two-Day Championship. This was the beginning of an amazing run for the club's Premier side and was followed up with T20 titles in 2009-10, 2010-11, 2011-12, 2014-15, 2016-17. Further Two-Day Championships were added in 2011-12, 2013-14 and 2020-2021. The Jeff Crowe Cup for the Premier One-Day title was also won in the 2013-14, 2015-16 and 2019-20.

SNLCC was also awarded the Club Championship for the leading Principal Club in Auckland in the 2011-12 season. This period also saw a number of New Zealand representatives emerge, including Martin Guptill, Reece Young, Daryl Tuffey, Michael Bates, Jimmy Neesham, Jeet Raval, Ajaz Patel and most recently Kyle Jamieson.

50th Anniversary Book

This season the club released a special book to celebrate its 50th anniversary. **'We don't play for adulation – 50 years of cricket at Suburbs New Lynn'** is packed with photos and captures many of the best stories, great characters and playing highlights of our club to this time. Copies are available for purchase from the Club Manager.

Statistical History

In the early 1980's work was started on a Club Statistical History. By going back through the Annual Reports a profile on every player to represent Suburbs New Lynn was formed. Each year this file is updated from CRICHQ and the latest Annual Report (we are dependent on the quality of statistics lodged on CricHQ by team captains). Record partnerships and season aggregates are also recorded. Most cricketers are statistically minded and the "Hall of Legends" have provided a lot of interest.

Over the last 24 months we have reviewed the Annual Reports over the last 20 years and discovered that a number of players have actually reached these landmarks but they had been overlooked in this Career Records section. This led to an additional 30 players being added to the batting and 75 players to the bowling. We have also lowered the career bowling qualification level to 100 wickets as history has shown this to be a fairer comparison to 2000 runs.

This season we have also lowered the threshold for bowlers in both the Season Aggregate (from 50 to 40 wickets) and Best Bowling Performance (from nine wickets to seven wickets in an innings). This has introduced over 50 new names and performances into the Hall of Legends and means that the number of bowlers featured is now more in line with the number of batters. Take a look and see if you are there.

There were also some significant milestones passed in 2021-22 including

- Michael Barry becoming only the third player to reach 10,000 runs for the club
- Maninder Singh from One Day 2 Desi-Hunters producing the 4th best bowling figures of all time when he took for 9 for 16

CAREER RECORDS

In the records below current players are shown in red.

BATTING Over 2000 runs

NAME	INNS	N.O.	H.S.	AGG.	AVE	CENT	CATCHES
		7 v.o. 59				16	314
Graeme Crooks Peter Guptill	393 488	59 78	175* 157	12,401 11,901	37.13 29.03	8	272
Michael Barry	310	42	178	10,000	37.31	14	155
Michael Simmons	234	51	191	7086	38.72	13	102
Mark Posa	272	57	144	6663	30.99	8	78
Antony Nobbs	228	22	121	6426	31.19	7	69
John Worrall	276	28	107	6223	25.09	5	85
Andrew Eade	308	43	121	6190	23.36	4	156
Lloyd White	230	14	169	6143	28.44	9	46
Reece Young	252	30	165*	6135	27.64	8	351
Jonathon Bassett-Graham	290	40	150	6130	24.52	1	327
Clinton Ryder	317	41	105	5973	21.64	2	113
Jeet Raval	191	15	203*	5966	33.90	5	107
Bob Southgate	290	16	113	5718	20.87	3	142
Phil Tierney	199	14	140	5548	29.99	1	119
Bill David	265	22	98	5356	22.04	0	70
Ross Atkinson	181	30	153	5332	35.31	6	67
Randal Godfrey	254	35	102*	5291	24.16	1	122
John Cardis	172	32	170	5098	36.41	6	86
Ben Hick	225	23	174	5025	24.88	6	91
Denis Courtenay	180	24	136	4989	31.98	4	65
James Parslow	150	26	218*	4926	39.73	5	54
Kevin Barry	242	34	105	4838	23.26	1	123
Kiran Mehta	262	37	107	4830	21.47	2	67
John Lambarth	301	52	130	4775	19.18	3	83
Victor Davies	211	24	152	4716	25.22	4	49
Colin Hill	164	23	116	4459	31.62	3	48
Wayne Crosland	217	32	112	4427	23.93	3	36
Lyall Lainchbury	235	81	99	4372	28.39	0	87
Russell Hewage	223	15	137	4370	21.01	3	60
John Vujnovich	208	26	128	4255	23.38	4	68
Colin Adams	214	34	102	4202	23.34	1	107
Rohann da Silva	169	17	155*	4173	27.45	9	42

Amit Wadhera	132	6	134	4159	33.01	3	39
James Nolen	241	44	126	4102	20.82	2	86
Craig Williams	156	23	140	4021	30.23	9	44
Bruce Burgess	226	27	103	4006	20.13	1	59
Martin Guptill	127	20	179	3924	36.67	7	57
Duane Perrott	120	19	165	3900	38.61	3	52
Graham Norman	196	32	112	3862	23.55	4	71
John Reid	139	32	170	3844	35.93	4	115
Sean Solia	172	45	126	3818	30.06	3	73
George Hanham	180	22	130	3816	24.15	3	49
Colin Wood	206	22	108	3784	20.57	2	46
Tim Regan	242	26	109	3774	17.47	1	105
Danny Adams	210	40	93	3722	21.89	0	72
Ben Guptill	200	21	126*	3657	20.43	4	117
Chris Fawkner	272	52	123	3621	16.46	1	104
Gary Rudolph	146	22	97	3597	29.01	0	47
Mark Elliott	198	37	87	3595	22.33	0	64
Paul Renwick	166	21	126	3456	23.83	2	37
Scott Warren	177	29	137	3435	23.21	2	87
David Bade	156	29	102*	3363	26.48	2	73
Derek Burgess	92	19	102*	3345	45.82	5	6
Peter Webb	131	24	177	3339	31.21	4	78
Alan Panther	194	16	94	3337	18.75	0	91
Paul Blake	135	12	113*	3301	26.84	4	34
Graham Ford	177	19	131	3267	20.68	1	38
Michael Pickin	184	19	137*	3202	19.41	1	105
Bruce Pamatatau	189	31	110	3161	20.01	1	72
Mike Oliff	132	7	105	3109	24.87	1	68
David Windler	141	19	138	3060	25.08	3	31
Bruce Elliott	136	17	149	3056	25.68	2	52
Jayesh Patel	178	41	103	3020	22.04	1	54
Brett Mathers	127	15	127	2990	26.70	2	31
Warren Carr	131	19	104	2984	26.64	1	26
Christian Pouesi	126	21	96	2966	28.25	0	30
Kelvin Gatland	124	15	108	2921	26.80	3	81
Kanwal Sandhu	165	8	96	2915	18.57	0	23
Stefan Vujcich	136	16	108	2912	24.27	1	28
Michael Bates	150	50	122	2909	29.09	2	62
Chris Wood	119	17	159	2888	28.31	3	54
Jonathon Woodhead	174	19	83	2836	18.30	0	62
Max Montgomery	110	17	114	2833	30.46	3	52
John Bell	237	39	122	2813	14.21	1	77
Gordon Armstrong	115	14	103*	2803	27.75	2	23
Paul Vujnovich	143	11	104	2727	20.66	1	42
Neil Howard	110	34	144	2722	35.82	7	142
Ben Mayson	148	25	112	2700	21.95	3	38
Bill Devereaux	190	54	119	2670	19.63	1	72
David Gray	161	27	133	2669	19.92	2	58

Stu Gillespie	130	24	133	2651	25.01	3	59
Nathan Tyler	135	14	102	2631	21.74	2	34
Raj Ranchod	104	19	119	2622	30.85	4	17
Darren Eckford	205	53	117	2594	17.07	2	71
Steven Flatman	112	20	113	2551	27.73	1	55
Raj Majithia	77	9	140	2546	37.44	7	43
Ross Williams	164	9	118	2529	16.32	2	14
Chris Hick	153	20	88*	2525	18.98	0	10
Dale Davenport	119	22	102	2495	25.72	1	43
Lee Williamson	153	11	80	2459	17.32	0	109
Chris Upton	139	10	136*	2458	19.05	1	30
Gavin Pickin	84	6	131	2455	31.47	5	38
Mitchell Murray	111	17	128	2430	25.85	3	52
Mayur Chauhan	85	9	136	2427	31.93	3	64
Sachin Variath	87	8	109	2407	30.47	2	27
Marc Wells	160	19	72	2407	17.07	0	7
James Simmons	127	17	115*	2406	21.87	2	74
Dean Gomes	156	11	91	2362	16.29	0	12
Steve Ciprian	102	12	112	2356	26.18	3	13
Richard Brazendale	128	13	109	2352	20.45	1	31
Andrew Wheaton	112	9	100	2337	22.69	1	30
Ian McCarthy	97	16	91	2334	28.81	0	25
Ron Reid	111	32	100	2319	29.35	1	15
Phil Gard	77	6	122	2311	32.55	2	13
Sean Tremayne	170	13	91	2307	14.69	0	48
Stu Guptill	146	30	123	2305	19.87	2	53
Anthony Thompson	135	25	146	2296	20.87	2	64
Alan Dixon	94	6	105*	2292	26.05	3	78
Pat Tongakilo	133	22	79	2291	20.64	0	72
Cameron Fawkner	135	22	103	2286	20.23	1	51
Sineth Gunawardene	79	18	127	2254	36.95	2	30
Zorran Mendonsa	79	18	127	2254	36.95	4	12
Jim Renwick	106	10	104	2253	23.47	1	21
Kim Fong	104	12	114	2229	24.23	1	15
Jared Mansfield	103	7	124	2210	23.02	1	24
Dougles Blake	144	11	91	2206	16.59	3	44
Brad Chiplin	106	7	114	2192	22.14	2	26
Derek Scott	102	11	82	2171	23.86	0	35
Daniel Lyall	114	15	133	2170	21.92	2	31
William Good	127	25	125	2164	21.22	2	75
Albert d'Souza	125	19	88	2147	20.25	0	13
Gabriel Power	93	15	109	2121	27.19	3	65
Murray Saunders	98	20	147	2113	27.09	1	30
Tony Woodgate	107	20	86	2091	24.03	0	38
Darren Lewis	75	6	107*	2052	29.74	2	39
Prakash Patel	74	7	104	2041	30.46	2	7
Gareth Cameron	114	14	73	2028	20.28	0	39
Gareth Jacobs	91	4	127	2017	23.18	2	37

Bowling - Over 100 Wickets

NAME	OVERS	MAIDENS	RUNS	WICKETS	AVE
Ian Donnelly	4280	1366	10760	736	14.62
Chris Fawkner	3313	602	10231	495	20.67
Darren Eckford	3069	580	9794	486	20.15
John Bell	2931	803	7720	482	16.02
Bill Devereaux	2578	446	8508	428	19.88
Paul Renwick	1539	306	5200	422	12.32
Lyall Lainchbury	2039	480	6469	419	15.44
Mark Posa	3084	775	8860	405	21.88
Tyler Balogh	1985	324	4330	378	11.46
Wayne Mead	1761	134	8471	368	23.02
James Nolen	2766	260	6282	353	18.49
Richard Benseman	1844	209	7456	352	21.18
Josh Presland	2278	281	7568	339	22.32
Richard Matthews	1668	308	5669	326	17.39
David Gray	1947	378	7113	324	21.95
Paul Braikovich	1993	390	6562	300	21.87
Stu Gillespie	1630	427	4220	299	14.11
Mark Devereaux	1833	370	5966	295	20.22
Stuart Guptill	1777	409	5237	294	17.81
Michael Bates	1534	279	4230	293	14.44
Heine Kohlase	1654	338	4876	288	16.93
Victor Davies	2105	298	5156	285	18.09
William Burrows	1493	265	5219	281	18.57
Barry Rollinson	1155	191	4307	280	15.38
Dunu Eliaba	1485	294	4456	272	16.38
Michael Barry	2060	202	5344	266	20.09
John Lambarth	1338	135	5784	262	22.08
Gavin Murray	1608	232	6356	258	24.64
Jonty Woodhead	1212	138	4963	258	19.24
Cameron Fawkner	1558	387	4268	257	16.61
Luke Devereaux	2126	267	3963	256	15.48
Hedley Howarth	1094	216	3355	254	13.21
Dane Watson	2775	202	5696	251	22.69
Stan Dell	1208	135	5300	247	21.46
John Hannay	1588	36	6835	242	28.24
Leo Corbett	1205	160	5352	241	22.21
Sean Solia	1631	220	4891	237	20.64
lan McLisky	809	10	2820	225	12.53
John Vujnovich	1435	283	4578	222	20.62
Danny Adams	1408	224	5090	219	23.24
Wayne Palmer	1201	299	3297	219	15.05
Michael Stephens	1423	301	4198	218	19.26
Troy Holland	878	88	3524	215	16.39
Thomas Waworis	1389	161	3888	210	18.51
Raajieve Sharma	1150	30	3905	209	18.68
			20		

Sam Cook	1484	116	3243	209	15.52
Brian Tuthill	748	134	2513	205	12.26
Michael Trembath	1111	201	3631	201	18.06
Ajaz Patel	1284	247	4305	199	21.63
Sam Devereaux	1854	115	3641	199	18.30
Anas Patel	1367	168	3824	196	19.51
Kiran Mehta	1093	157	4042	195	20.73
Fawad Ahadi	1044	188	3407	190	17.93
Chris Lee	1006	193	3188	187	17.05
Anthony Simmons	1113	199	3575	185	19.32
Graeme Burnand	775	30	4252	175	24.30
Christian Pouesi	767	81	3186	172	18.52
Steve Cotton	1179	162	4380	172	25.47
Nick Llewellen	856	121	2937	171	17.18
Lee Clough	911	114	3653	169	21.62
Amit Wadhera	1036	31	3559	168	21.18
Marc Wells	1003	61	3396	166	20.46
Bruce Burgess	630	76	2654	165	16.08
Randall Godfrey	764	60	3746	163	22.98
Nathan Bell	839	222	2084	162	12.86
Daniel Simmons	996	123	2710	160	16.94
Jon Bridge	486	26	1998	157	12.73
Stacy Hyndman	1143	233	3692	156	23.67
Mark Bowyer	1012	218	3172	155	20.46
Jeet Raval	861	119	3012	153	19.69
Ben Mayson	651	71	2487	152	16.36
Lloyd White	642	48	3045	147	20.71
Steve Corlett	636	77	2316	146	15.86
Bruce Pamatatau	837	190	2359	145	16.27
Mayur Chauhan	605	111	1831	145	12.63
Craig Dyason	588	27	2949	141	20.91
Peter Oxley	986	250	3437	141	24.38
Carlin Anderson	694	125	2455	139	17.66
Kanwal Sandhu	812	72	2562	134	19.12
Gary Rudolph	785	125	2777	127	21.87
Dhivian Govinder	654	84	2226	126	17.67
Amandeep Chandi	851	94	2489	126	19.75
Gordon Armstrong	738	43	3336	126	26.48
Mark Elliott	669	98	2450	125	19.60
Colin Hill	534	56	2118	120	17.65
Vince Middleton	853	206	2317	118	19.64
Tarun Nethula	718	121	2602	117	22.24
Colin Wood	764	155	2591	116	22.34
David Bade	544	70	2223	115	19.33
Tim Helg	476	27	2426	115	21.10
Graham Norman	457	93	1465	113	12.96
Harry Hanham	639	115	2017	113	17.85
Riki Eriksen	583	78	2295	113	20.31

Dale Davenport	666	176	1967	112	17.56
Tama Canning	656	119	1761	109	16.16
Brooke Lishman	442	0	1747	108	16.18
Harshal Vyas	611	100	2168	108	20.07
Ovick Somad	430	45	1467	107	13.71
Vinod Bhaga	505	35	2202	107	20.58
Abdullah Syed	563	109	1819	106	17.16
Chanel Vito	439	73	1431	106	13.50
Simon Lavery	587	84	2490	103	24.17
Phil Lewis	534	93	1908	100	19.08

FIELDSMEN (OV	ER 50 CATCHES)	WICKET KEEPERS (OVER 60 DISMISSALS)						
NAME	CATCHES	NAME	Total Dismissals	Catches	Stumpings			
Andrew Eade	156	Reece Young	407	314	93			
Michael Barry	155	Graeme Crooks	379	314	65			
Bob Southgate	143	J. Bassett-Graham	369	327	42			
Randall Godfrey	122	Peter Guptill	250	236	14			
Phil Tierney	119	Neil Howard	179	142	37			
Ben Guptill	117	Michael Bennett	150	120	30			
John Reid	115	Lee Williamson	138	109	29			
Clinton Ryder	113	Dion Rowntree	134	103	31			
Colin Adams	107	John Reid	130	115	15			
Michael Pickin	105	Kevin Barry	123	115	8			
Tim Regan	105	Alan Dixon	117	78	39			
Chris Fawkner	104	Tristan Payle	111	96	15			
Jeet Raval	102	Tim Harris	99	78	21			
Michael Simmons	102	Cameron Spick	97	85	12			
Alan Panther	91	Alan Panther	94	93	1			
Benjamin Hick	89	Scott Warren	92	83	9			
John Cardis	86	Mike Olliff	84	77	7			
Lyall Lainchbury	85	William Good	81	75	6			
John Worrall	85	Mark Elliott	68	64	4			
John Lambarth	83	Denis Courtenay	65	60	5			
James Nolen	83							
Mark Posa	78							
Peter Webb	78							
Alan Dixon	78							
John Bell	77							
Craig Smith	75							
David Bade	73							
Sean Solia	73							
Pat Tongakilo	72							
Graeme Burnand	72							
Danny Adams	72							
Bill Devereaux	72							
Graham Norman	71							

Darren Eckford	71
Bruce Pamatatau	71
Bill David	70
Antony Nobbs	69
Mike Oliff	68
John Vujnovich	67
Ross Atkinson	67
Kiran Mehta	67
Gabriel Power	65
Ian Donnelly	64
Anthony Thompson	64
Mayur Chauhan	64
Jonathan Woodhead	62
Michael Bates	62
Russell Hewage	60
Stu Gillespie	59
David Gray	58
Bruce Burgess	57
Martin Guptill	57
Steve Flatman	55
Gavin Murray	55
Jayesh Patel	54
James Parslow	54
Chris Wood	54
Stu Guptill	53
Bruce Elliott	52
Duane Perrott	52
Hedley Howarth	52
Max Montgomery	52
Mitchell Murray	52
Cameron Fawkner	51

RECORD SEASON AGGREGATES

BATTING BOWLING (Over 650 runs in a season) (Over 40 wickets in a season) NAME **RUNS** SEASON NAME **WICKETS SEASON** 1350 14/15 Ian Donnelly **Daniel West** 72 80/81 **Neil Howard** 1280 94/95 Ian Donnelly 66 81/82 **Brian Stockwell** Michael Barry 1084 19/20 64 75/76 **James Parslow** 1032 17/18 Barry Rollinson 64 73/74 **James Parslow** 992 08/09 Paul Renwick 63 77/78 Michael Barry 986 09/10 Michael Stephens 63 91/92 Michael Barry 945 13/14 Darren Eckford 63 13/14 Lance Newman **Brian Stockwell** 928 14/15 63 73/74 Raj Majithia 920 17/18 Darren Eckford 62 13/14 Finn Allen 902 19/20 **Hedley Howarth** 61 72/73

Michael Barry	876	18/19	Wayne Kneebone	60	73/74
Aiveni Taakimoeaka	869	98/99	Lance Treymanye	60	77/78
Ross Atkinson	862	94/95	Ian Donnelly	60	84/85
Luke Dudman	846	14/15	Hedley Howarth	60	73/74
Victor Davies	842	11/12	Chris Fawkner	59	97/98
Peter Guptill	841	89/90	Glen Read	57	06/07
Mark Posa	839	94/95	Tyler Balogh	55	12/13
Murray Stabler	838	89/90	Richard Matthews	55	77/78
Karan Singh	837	20/21	Jonny Stevens	55	83/84
James Parslow	832	09/10	lan Donnelly	55	82/83
Reece Young	814	13/14	Lance Treymanye	53	76/77
John Cardis	810	94/95	lan Donnelly	52	87/88
Asif Patel	797	20/21	Adithya Ashok	52	20/21
Michael Simmons	794	93/94	Stu Gillespie	51	78/79
Raj Majithia	791	19/20	Steve Cotton	51	95/96
Max Montgomery	782	11/12	Michael Stephens	51	89/90
Steve Ciprian	778	94/95	Darren Eckford	51	11/12
Mark Posa	773	91/92	Barry Rollinson	51	74/75
Phillip Keane	769	12/13	Steve Callow	50	94/95
Peter Guptill	763 764	90/91	Darren Eckford	50	09/10
Bruce Elliot	754 758	89/90	Cameron Fawkner	50	-
Raj Ranchod	757	95/96	Brian Tutihill	50	98/99 75/76
Paul Blake	757 756	-	Dane Watson	49	75/76
		03/04	Griffin Kent		18/19
Jeet Raval	751 740	08/09		49	08/09
Ben Hick	749	09/10	Paul Brajkovich	48	95/96
Tristan Payle	748	19/20	Richard Mathews	48	74/75
Graeme Crooks	744	03/04	Darren Eckford	47	07/08
Mark Posa	737	92/93	Chris Fawkner	47	98/99
Ishant Kathait	723	21/22	Troy Holland	47	11/12
Craig Williams	719	93/94	William Burrows	47	14/15
J. Bassett-Graham	710	13/14	Clive Carden	47	80/81
Graeme Crooks	698	97/98	D. Dalymple-Wilson	46	94/95
Sineth Gunawardane	698	16/17	Hedley Howarth	46	74/75
Jeet Raval	697	07/08	Dane Watson	46	16/17
Michael Simmons	696	20/21	John Bell	45	81/82
Mark Posa	693	93/94	Ian Donnelly	45	86/87
Raj Majithia	692	18/19	Chris Fawkner	45	99/00
Brad Potier	688	99/00	Fawad Ahadi	45	11-12
Graeme Crooks	686	99/00	William Burrows	45	14-15
Hamza Azeez	684	20/21	Ray Gibson	44	76-77
Victor Davies	682	17/18	James Nolen	44	10/11
Antony Nobbs	680	01/02	Josh Presland	44	17/18
Tarun Nethula	679	99/00	John Bell	44	82/83
Phil Tierney	675	96/97	John Ackland	44	80-81
Nazir Ahmadzai	674	12/13	Ian Donnelly	44	85/86
Tony Rose	673	06/07	Cameron Fawkner	43	98/99
Phil Tierney	673	93/94	Stu Gillespie	43	84-85
Jeet Raval	671	07/08	Dunu Eliaba	43	05-06

Graeme Crooks	669	99/00	Steve Ritchie	43	75-76
Phil Tierney	667	94/95	Luke Devereaux	43	17/18
Stu Gillespie	666	85/86	John Bell	43	84-85
Peter Guptill	663	85/86	Ray Gibson	42	74/75
Graeme Crooks	663	94/95	Ian Donnelly	42	83/84
Andrew Eade	659	92/93	Michael Stephens	42	90-91
David Windler	658	89/90	Chris Lee	42	94-95
Ross Atkinson	657	86/87	Hedley Howarth	42	76/77
Don Hill	655	73/74	Harshal Vyas	42	17/18
Michael Barry	655	15/16	Dane Watson	42	15/16
Craig Gibbons	652	92/93	Josh Presland	41	16/17
Tarun Nethula	652	99/00	Josh Presland	41	15-16
Harpreet Singh	650	19/20	John Bell	41	78/79
Antony Nobbs	648	01/02	John Bell	41	79/80
Barry Rowland	647	08/09	Mark Posa	41	93/94
Martin Guptill	647	04/05	Steve Patterson	41	05/06
Michael Barry	647	11/12	Ian Donnelly	41	78/79
Chris Wallbank	646	86/87	Paul Brajkovich	41	89/90
J Bassett-Graham	644	15/16	Steve Osborne	41	04/05
Greg Hay	641	10/11	Brian Stockwell	41	74/75
Upinderpal Kalra	641	20/21	Rahul Jaswal	40	20/21
Peter Guptill	640	95/96	Mohamad Sasni	40	16/17
Lioyd While	637	89/90	Michael Barry	40	14/15
Chris Wood	637	07/08	Jugdeep Singh	40	19/20
Michael Barry	636	12/13	Josh Presland	40	15/16
N.S Uwais	634	18/19	Jordan McLeod	40	-
			Irfan Qureshi	40	18/19
Steve Martin Michael Simmons	633 628	21/22		40	14/15
		88/89	Gavin Murray		82/83
Antony Nobbs	623 623	00/01	Gary Boyland	40	82/83
Sean Solia		15/16	Tyler Balogh	40	08/09
Barrginton Rowland	622	09/10	Paul Brajkovich	40	92/93
Derek Burgess	622	13/14	Josh Presland	40	09/10
Wayne Crosland	621	96/97	Troy Holland	40	09/10
Graeme Crooks	621	96/97	Michael Barry	40	14/15
Andrew Eade	619	93/94	Jimmy Neesham	40	09/10
James Nolen	618	04/05	Chris Lee	40	96/97
Hamza Azeez	618	17/18	Sean Solia	40	12/13
Tony Rose	618	05/06			
Jimmy Neesham	616	08/09			
Amit Wadhera	616	12/13			
Atul Joshi	616	16/17			
Graeme Crooks	614	06/07			
Gabriel Power	614	03/04			
Michael Barry	612	10/11			
Carl Austin	609	12/13			
James Parslow	608	18/19			
Brooke Lishman	608	06/07			
Jimmy Neesham	607	10/11			

Mitchell Murray	607	15/16
Scott Warren	601	92/93
John Vujnovich	600	98/99

TOP ALL-TIME PERFORMANCES

BATTING				BOWLING		
NAME	RUNS	TEAM	Season	NAME	WICKETS	TEAM
J.Parslow	218*	Premiers	2017-18	N. Llewellin	10 for 16	Senior A
N. Raninga	215*	Senior C1	2013-14	N. Patel	10 for 40	1B Tigers
B. Barnes	210	One Day 5	1996-97	I. Donnelly	10 for 99	Premiers
J. Raval	203*	Premiers	2008-09	M.Singh	9 for 16	Desi-Hunters
D. Blake	202	Senior C Blue	2008-09	J. Stevens	9 for 19	Fifth Grade
L. Robertson	201	5th Grade Spartans	2019-20	B. Burgess	9 for 21	Fourth Grade
A. Plank	200	One Day 6	2000-01	W. Kneebone	9 for 21	Fourth Grade
D. West	197	Senior B2	2014-15	D. Eckford	9 for 32	Premiers
G. Toor	197	Senior B2	2016-17	G. Tennett	9 for 39	1A Grade
B. Williams	196	Senior B4	1989-90	T. Balogh	9 for 40	Senior C1 Red
D. West	195*	Senior B2	2014-15	G. Boyland	9 for 43	Fifth Grade
M. Simmons	191	Second Grade	1998-99	M. Te Hira	9 for 52	Under 16 B
D. West	188*	Senior B2	2014-15	C. Fawkner	9 for 55	Premiers
R.Patel	185	1A Tigers	2017-18	T. Holland	9 for 66	Senior C Blue
M. Montgomery	184	Reserves	2014-15	S. Stevens	9 for 81	Premiers
M. Wyatt	181	Reserves	2006-07	V. Sarpeshkar	8 for 20	Under 15A
R. Sefuiva	179*	Under 18 A Grade	2009-10	T. Holland	8 for 21	Senior C2
M. Guptill	179	First Grade	2004-05	N. Slaimankhel	8 for 24	Senior B1
M. Barry	178	Premiers	2009-10	J. Fepuleai	8 for 24	Under 18 Premier
P. Webb	177 *	Premiers	1980-81	M. Burrows	8 for 25	One Day 2A
N.S. Uwais	177	One Day 2A	2018-19	P. Death	8 for 26	First B
R. Young	176	Premiers	2014-15	D. Eliaba	8 for 26	Premiers
M. Thornber	176	One Day 3A	2001-02	J. Turner	8 for 30	Third A
H.Menon	175*	One Day 3A	2015-16	D. Eckford	8 for 31	Premiers
G. Crooks	175*	Presidents	1992-93	N. Jayamanne	8 for 31	Fourth Grade
D. Perett	175	One Day 1B	2005-06	V. Iswar	8 for 32	Under 15 Premier Two
B.Hick	174	Reserves	2017-18	J. Pius	8 for 32	One Day 4B
Z. Mendonsa	174	One Day 4A	2014-15	N. Goodley	8 for 38	Fourth Grade
J. Cardis	170 *	Presidents	1994-95	V. Prasad	8 for 45	One Day 7A
P. Patel	170*	One Day 3B	2010-11	I. Donnelly	8 for 49	Premiers
J. Reid	170	Premiers	1978-79	C. Wood	8 for 51	Senior A1
L. White	169	Presidents	1989-90	G. Boyland	8 for 56	5th Grade
A. Parsons	168*	Senior A	1993-94	J. Jayasuriya	8 for 68	First B
J. Parslow	168	Year 9/10 Premiers	2010-11	J. Woodhead	7 for 10	5th Grade
K. Singh	167*	Sun T20 1A	2020-21	C. Fawkner	7 for 12	Premiers
T. Nethula	166	U 17 Prem White	1999-00	P. Renwick	7 for 16	Third A
D. Perett	165	One Day 3B	2005-06	Joel Worrall	7 for 17	One Day 3A
F. Allen	165	Premiers	2019-20	B. Pamatatau	7 for 18	Under 14 Reg C
P. Keane	165	Senior C1 Red	2012-13	L. Guildford	7 for 19	Senior A1

R. Young	164*	First Grade	2003-04	M. Bates	7 for 20	Premiers
L. Robertson	162	Year 9/10 Premiers	2014-15	K.Patel	7 for 20	Under 10 Martin Guptill
S. Abu	162	Third Grade	2005-06	W. Chamberlain	7 for 20	Year 9/10 Blue
H. Azeez	159*	One Day 3B	2020-21	B. Devereaux	7 for 20	Presidents
C. Wood	159	Senior A	2007-08	J. Patel	7 for 22	Year 8 Premiers
S.Martin	158	Premiers	2021-22	D.Watson	7 for 23	Premiers
P. Guptill	157*	Premiers	1985-86	B. Singh	7 for 25	4A
A. Plank	157*	One Day 5	2001-02	C. Fawkner	7 for 26	Second Grade
A. Kothi Wala	157*	One Day 2A	2011-12	J. MacLeod	7 for 26	Premier Reserves
B. Leigh	157	Second Grade	1997-98	S. Dell	7 for 26	Presidents
M. Wyatt	156	Prem Reserve	2006-07	A. Patel	7 for 26	Premiers
R. Silva	155*	3rd Grade	2019-20	S. Doli	7 for 27	4A Supernovas
R. Atkinson	153	One Day 6	1994-95	D. Day	7 for 28	Senior B1
T. Rose	152*	One Day 3B	2005-06	T.Waworis	7 for 28	5th Grade Spartans
H. Menon	152*	One Day 2B	2015-16	S.Singh	7 for 28	4th Grade Phantoms
M.Barry	152*	Premiers	2017-18	N.Duminda	7 for 28	2B Blackriders
V.Davies	152	Premiers	2017-18	D. Eckford	7 for 28	Premiers
C. Gibbons	151	One Day MDs	1993-94	A.Ashok	7 for 29	Premiers
R. da Silva	151	U15 Regional A	2000-01	T. Bylogh	7 for 29	5th Grade Spartans
M. Barry	151	Premiers	2020-21	C. Richards	7 for 30	Senior A
C. Wallbank	151	Senior A	1987-88	G. Turnock	7 for 31	Third Grade
D. West	150*	Senior B2	2014-15	N. Jayamanne	7 for 31	Senior C Blue
J.Bassett- Graham	150	Premiers	2017-18	L. Adams	7 for 31	One Day 3A
A. Taakimoeaka	150	One Day 7	1997-98	L. Guildford	7 for 32	3rd Grade
				G. Brand	7 for 32	Senior A
				L. Archer	7 for 32	4th Grade Blue
				F. Ahadi	7 for 33	Premier Reserves
				C. Scott	7 for 33	Fourth C Grade
				M. Stephens	7 for 33	Premiers
				G. Read	7 for 33	Premiers
				C. Plowman	7 for 35	Under 18 Premiers
				C. Wheeler	7 for 35	Under 16 Premiers
				G. Frost	7 for 35	Third Grade
				T. Hotere	7 for 36	One Day 2
				S. Doss	7 for 36	Two Day One
				G. Tenant	7 for 36	Second A
				M. August	7 for 37	One Day 4
				G. Murray	7 for 37	Senior A
				L. Lainchbury	7 for 38	Fourth Grade
				J. Williams	7 for 39	Senior C3
				G. Mettam	7 for 39	Under 16 C
				D. French	7 for 39	Senior C1
				B. Walker	7 for 39	One Day Seniors
				A. Guy	7 for 40	Under 15 Premier Two
				A. Fonseka	7 for 40	Senior B
				S. Doel	7 for 42	Premier Reserve
				C Ctook	7 for 12	

G. Stephens

7 for 43

Senior A1

M. Riggs	7 for 44	Third A
A. Dawson	7 for 44	One Day 4 Blue
D. Standen	7 for 45	Senior A
L. Lainchbury	7 for 48	Third B
J. Vujnovich	7 for 52	Premiers
D.Watson	7 for 54	Premiers
S. Mehta	7 for 74	Senior B
A.Fonseka	7 for 58	Senior B1
S. Gordon	7 for 60	Under 18 Reg
G. Picken	7 for 61	5th Grade
S. Venihitu	7 for 70	One Day 7
J. Bell	7 for 72	Premiers
S. Gillespie	7 for 77	Premiers
Y. Bhoir	7 for 107	Senior B

RECORD PARTNERSHIPS

WICKET	RUNS	NAMES	SEASON	AGAINST
1 st	318	J.Parslow / H.Vyas	2010-2011	Year 9/10 Pemiers vs Parnell
2 nd	284	M. Barry / B. Rowland	2009-2010	Premiers vs Waitakere
3 rd	233	N. Howard / S. Ciprian	1994-1995	One Day 4 vs Waitakere
	233	T. Nethula / M. Trembath	1999-2000	U 17 Premier White vs Pap
4 th	240	T.Rose / B.Lishman	2006-2007	One Day 3A vs Grafton
5 th	182	J. Bassett-Graham / V. Davies	2011-2012	Premiers vs Howick Pakuranga
6 th	152	B. Elliott / D. Davenport	1991-1992	Premiers vs Eden-Roskill
7 th	215	J. Mason / J. Williams	1992-1993	U14 ½ Season vs Birk
8 th	109	J. Neesham / J. Nolen	2008-2009	Premiers vs Grafton
9 th	118	M. Simmons / E. Molesworth	1992-1993	Senior A vs Birkenhead
10 th	143*	S. Cunis / J. Woodhead	2000-2001	One Day 4 vs University

REPRESENTATIVE HONOURS

The following list of distinguished players have gained representative honours while played for Suburbs (1946-72) or Suburbs New Lynn (1972 onwards) and gone on to represent New Zealand and/or Auckland. As a club we are extremely proud of their outstanding achievements.

NEW ZEALAND REPRESENTATIVES			
	1950-51	Verdun Scott	
	1955-56	Don Taylor	
	1958-59	Ken Hough	
	1969-77	Hedley Howarth	
	1972-74	Geoffrey Howarth	
	1978-86	John Reid	
	1979-80	Peter Webb	
	1985-86	Stuart Gillespie	
	2003-05	Tama Canning	
	2008-	Martin Guptill	
	2009-11	Daryl Tuffey	
	2010-12	Reece Young	
	2011-12	Michael Bates	
	2012-	Jimmy Neesham	
	2016-	Jeet Raval	
	2018-	Ajaz Patel	
	2020-	Kyle Jamieson	
	AUCKLAND	REPRESENTATIVES	
1946-51	Len Partridge	1948-50	Joe Hardstaff
1949-50	Max Lewis	1950-51	Verdun Scott
1953-59	Selwyn Belsham	1953-54	Randal Carrington
1953-61	Don Taylor	1957-60	Ken Hough
1959-63	Bruce Norman	1960-70	John Kemp
1962-63	John Turnbull	1963-78	Hedley Howarth
1967-68	Don Hill	1972-74	Geoffrey Howarth
1974-76	Richard Mathews	1975-86	John Reid
1976-82	Peter Webb	1980-83	John Ackland
1981-82	Ian Donnelly	1985-87	Stuart Gillespie
1985-88	Derek Scott	1990-91	Michael Stephens
1995-96	Mark Posa	1995-96	Chris Lee
1997-98	Richard Scragg	1999-2006	Tama Canning
1999-13	Reece Young	2003-16	Michael Bates
2005-07	Tim Lythe	2005 -	Martin Guptill
2007-12	Daryl Tuffey	2008-	Jeet Raval
2009-10	J Bassett-Graham	2009-	Jimmy Neesham
2012-	Michael Barry	2016-	Sean Solia
2018-	Raj Majithia	2020-21	Finn Allen
2020-	Ben Lister	2020-	Kyle Jamieson
2021-	Adithya Ashok		

PART FIVE FINANCIAL STATEMENTS

Treasurer's Report 2021-2022

Introduction

The club's overall financial position continues to build. Despite again being impacted by Covid-19, the 2021-2022 season proved very successful financially for the Club, returning a \$60k profit. This has allowed the club over the past seasons, to both provide financial support to KMPCT through direct loans for infrastructure development, and to allow for investment to increase the overall revenue streams of the club for near future.

Covid resulted in a reduction in playing days and a high number of refunds, especially partial refunds and there was a reduction in funding from the ACA. Continuing the trend to operate at a higher level of professionalism and accountability has seen the Club manager salary increase, reflecting the growth in the role and responsibilities.

The activities relating to the 50th Anniversary proved successful both from a club promotion aspect and financially although these were impacted significantly by Covid which restricted the planned activities from reaching their true potential.

New accounts coding has been added to provide great understanding and transparency of the Club's activities, and new codes were set up specifically for the tracking of the 50th Anniversary actions.

Holiday Programmes & Competitions (such as indoor cricket in the winter) have added a new revenue source to the cub.

Revenue

2021-2022	\$2	87,733
2020-2021	\$2	88,901
Diff	-\$	1,168

Revenue was very similar to the previous season. While the traditional sources of revenue were down on the previous year, ACA Grants, Community Grants and Fees were down on the previous year, these were offset by the revenue from the 50th Anniversary, Government Subsidies, The Holiday Programmes and the management fee charged to KMPCT. Overall, the reliance on the traditional sources has dropped from 80% of revenue 2020-2021 to 72% in 2021-2022.

The club received **\$9k worth of Government Subsidies** due to Covid-19 support which was applied primarily to the salary of the club manager. This was an increase on the \$4k received in the 2020-2021 season.

Membership Fees – down 12k

Membership fees (\$77,315) significantly down on the previous year (\$85,646) and nearly 20k down on the peak membership fees collected in the pre-Covid seasons.

Community Grants – down 3.3k

These were similar to last season, (\$82,283 last season and \$85,646 2020-2021). In particular the Club would like to thank the support of:

- NZCT
- Aktive
- The Trusts
- Grassroots
- Four Winds Foundation
- Gateway Investments

ACA Grants - down \$3.8k

The ACA Grants (\$46,574) were again impacted by Covid and were a reduction on the previous season of \$50,360.

Other Revenue

Bar taking was down \$6k due significantly to Covid impacts, and some bar activities being captured under the 50th Celebration activities. There was a corresponding reduction in costs to offset the reduction in revenue from the bar activities.

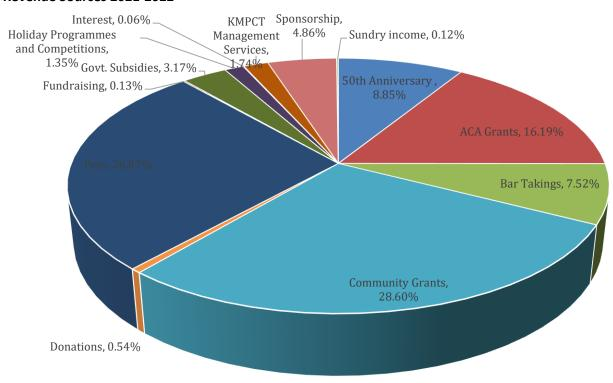
Sponsorship was very similar to the preceding season and brought in \$14k of revenue. The Club would like to acknowledge these sponsors:

- Cricket Express
- Glover Real Estate
- Little India

50th **Anniversary.** The combined 50th Anniversary activities brought in over \$25k and returned a profit of 7k for the club. Covid reduced the scope and financial returns of these activities but highlighted how alternative fundraising revenue can be realised for the club. Fundraising, outside of the 50th Anniversary was negligible and also suffered as a result of Covid.

KMPCT Management Fee is a new revenue line as SNLCC employed staff have been supporting KMPCT activities and the club invoices the Trust for this service. This has brought in an additional \$5k revenue but will be offset in the future by increases in salaries to cover this extra time

Revenue Sources 2021-2022



Gross Profit

While Revenue was very similar to the previous season, the reduction in the Cost of Sales saw a \$4k increase in Gross Profit (\$272,756) on the previous season (\$268,703).

Operating Expenses

Total operating Expenses were down 18k on the previous season. Despite an increase in the Club Manager salary (\$11k), other key expense lines were reduced. Cricket Balls and facility hire in particular were significantly down on the previous season. Covid-19 and the reduction in activities and playing time were evident in the reduction in overall operating costs.

Bar Cost of Sales - \$14,977 (down 5k)

The cost of sales related to the Bar activities was down \$5k on the previous year and reflected the corresponding reduction in Bar Takings. Paid Bar staff were employed however the reduced activities as a result of Covid limited this as a significant cost for the bar.

ACA Fees - Down \$5k

The reduction in playing number and playing time was reflected in the reduction in ACA Fees

Clothing - Down \$8k

The investment in clothing over the past seasons, coupled with reduced playing demands, saw a significant drop in clothing requirements

Coaching - no change

While the split between Junior and senior coaching was a big variance on the previous season, the overall costing was almost identical to the previous season.

Communications - Up \$1.1k

Increased use of social media and electronic communications has seen increased in costs in this area, as have printed material to keep the club members, and related parties, informed of what is happening with the club and cricket in general

Cricket Balls – Down \$21k

The large stock built up over previous seasons, and the curtailed playing season significantly reduced the need to purchase new balls. While spending \$35k on balls in 2020-2021, this was reduced to only \$14k in 2021-2022

Facility Hire (Clubrooms and Indoor Centre) - Down \$14k

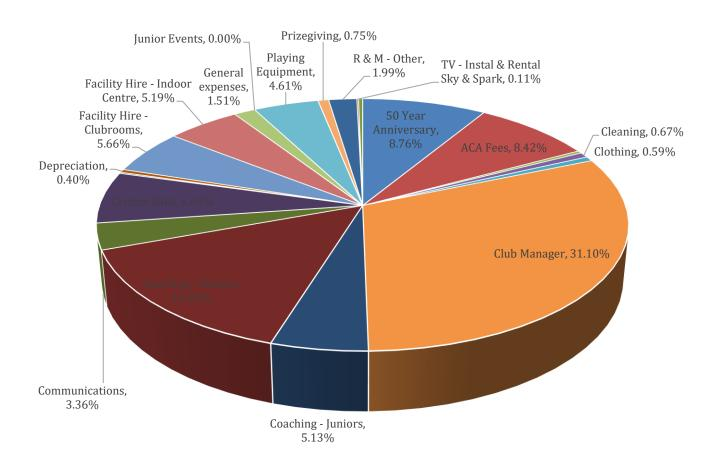
This reduction reflects the reduced demands due to the Covid restrictions in place at the early part of the season

Club Manager – Up \$11k

Reflecting the increase in the role and overall responsibilities saw the Club Manager Salary costs increase to \$66k

Repairs and Maintenance - Up \$4k

This proved to be significant last season mainly due to site screen and cover repairs.



Closing Remarks

The club continues to apply increased professionalism and transparency to their financial activities. As a collective, the committee is controlling expenses while seeking to increase revenue. The club could still benefit from increasing revenue from outside of the traditional sources however the club continues to build a strong financial position exemplified by a very strong profit abet in a very unusual season. Such profits are not budgeted to continue but do continue a trend of the club growing its financial reserves.

The Club is in the position to invest funds to increase the overall revenue, and reduce the dependency on the traditional revenue sources, and retains a health operating account.

Chris Wood

Treasurer

Annual Report

Suburbs New Lynn Cricket Club Inc 30 April 2022

Profit and Loss

Suburbs New Lynn Cricket Club Inc For the 12 months ended 30 April 2022

	Apr-22	Apr-21
ncome		
50th Anniversary Book Sponsorship	7,693	
50th Anniversary Celebration Sponsorship	11,191	
50th Anniversary Fundraising	6,567	
ACA Grants	46,574	50,364
Bar Takings	21,630	27,565
Clothing Sales	35	214
Community Grants	82,283	85,646
Donations	1,545	1,060
Fees	77,315	96,535
Fundralsing	366	7,391
Govt. Subsidies	9,130	4,079
Holiday Programmes and Competitions	3,890	
Interest	164	836
KMPCT Management Services	5,000	
Player Development Fees		104
Sponsorship	13,995	14,837
Sundry income	354	274
Total Income	287,734	288,900
Bar Purchases - Food and Drink	11.619	14,730
Total Cost of Sales	14,977	20,198
		20,198
ross Profit	14,977	20,198
ross Profit	14,977	20,198
ross Profit ess Operating Expenses 50 Year Anniversary	14,977 272,757 6,045	20,198
ross Profit ess Operating Expenses 50 Year Anniversary 50th Anniversary Book	14,977 272,757 6,045 12,500	20,198 268,704
ross Profit ass Operating Expenses 50 Year Anniversary 50th Anniversary Book ACA Fees	14,977 272,767 6,045 12,500 17,847	20,198 268,704 22,823
ross Profit ess Operating Expenses 50 Year Anniversary 50th Anniversary Book ACA Fees Bank Fees	14,977 272,757 6,045 12,500 17,847 686	20,198 268,704 22,823
ross Profit ess Operating Expenses 50 Year Anniversary 50th Anniversary Book ACA Fees Bank Fees Cleaning	14,977 272,757 6,045 12,500 17,847 686 1,410	20,198 268,704 22,823 812
ross Profit ess Operating Expenses 50 Year Anniversary 50th Anniversary Book ACA Fees Bank Fees Cleaning Clothing	14,977 272,757 6,045 12,500 17,847 686 1,410 1,243	20,198 268,704 22,823 812 9,238
ross Profit ass Operating Expenses 50 Year Anniversary 50th Anniversary Book ACA Fees Bank Fees Cleaning Clothing Club Manager	14,977 272,757 6,045 12,500 17,847 686 1,410 1,243	20,196 268,704 22,823 812 9,238 54,633
ross Profit ess Operating Expenses 50 Year Anniversary 50th Anniversary Book ACA Fees Bank Fees Cleaning Clothing Club Manager Coaching - Juniors	14,977 272,767 6,045 12,500 17,847 686 1,410 1,243 65,872 10,865	20,196 268,704 22,823 812 9,238 54,633 19,118
ross Profit ess Operating Expenses 50 Year Anniversary 50th Anniversary Book ACA Fees Bank Fees Cleaning Clothing Clothing Clothing Clothing - Juniors Coaching - Seniors	14,977 272,757 6,045 12,500 17,847 686 1,410 1,243 65,872 10,865 31,030	20,198 268,704 22,823 812 9,238 54,633 19,118 23,138
ross Profit ass Operating Expenses 50 Year Anniversary 50th Anniversary Book ACA Fees Bank Fees Cleaning Clothing Club Manager Coaching - Juniors Coaching - Seniors Communications	14,977 272,767 6,045 12,500 17,847 686 1,410 1,243 65,872 10,865 31,030 7,123	20,198 268,704 22,823 812 9,238 54,633 19,118 23,138 5,956
ross Profit ass Operating Expenses 50 Year Anniversary 50th Anniversary Book ACA Fees Bank Fees Cleaning Clothing Clothing Clothing Clothing Coaching - Juniors Coaching - Seniors Communications Cricket Balls	14,977 272,757 6,045 12,500 17,847 686 1,410 1,243 65,872 10,865 31,030 7,123 14,061	20,198 268,704 22,823 812 9,238 54,633 19,118 23,138 5,956 35,486
ross Profit ass Operating Expenses 50 Year Anniversary 50th Anniversary Book ACA Fees Bank Fees Cleaning Clothing Club Manager Coaching - Juniors Coaching - Seniors Communications Cricket Balls Cricketer of the year dinner	14,977 272,767 6,045 12,500 17,847 686 1,410 1,243 65,872 10,865 31,030 7,123 14,061 (331)	20,198 268,704 22,823 812 9,238 54,633 19,118 23,138 5,956 35,486 1,419
ross Profit ass Operating Expenses 50 Year Anniversary 50th Anniversary Book ACA Fees Bank Fees Cleaning Clothing Clothing Club Manager Coaching - Juniors Coaching - Seniors Communications Cricket Balls Cricketer of the year dinner	14,977 272,757 6,045 12,500 17,847 686 1,410 1,243 65,872 10,865 31,030 7,123 14,061 (331) 858	20,198 268,704 22,823 812 9,238 54,633 19,115 23,135 5,956 35,486 1,419
ross Profit ess Operating Expenses 50 Year Anniversary 50th Anniversary Book ACA Fees Bank Fees Cleaning Clothing Clothing Clothing Club Manager Coaching - Juniors Coaching - Seniors Communications Cricket Balls Cricketer of the year dinner Depreciation Facility Hire - Clubrooms	14,977 272,757 6,045 12,500 17,847 686 1,410 1,243 65,872 10,865 31,030 7,123 14,061 (331) 858 12,000	20,198 268,704 22,823 812 9,238 54,633 19,115 23,135 5,956 35,486 1,419 1,374 17,719
Total Cost of Sales ross Profit ess Operating Expenses 50 Year Anniversary 50th Anniversary Book ACA Fees Bank Fees Cleaning Clothing Clothing Club Manager Coaching - Juniors Coaching - Seniors Communications Cricket Balls Cricketer of the year dinner Depreciation Facility Hire - Clubrooms Facility Hire - Indoor Centre General expenses	14,977 272,757 6,045 12,500 17,847 686 1,410 1,243 65,872 10,865 31,030 7,123 14,061 (331) 858	

Profit and Loss

Net Profit	60,925	38,964
Total Operating Expenses	211,831	229,740
WDSCA Registration Fees	622	713
Umpire Lunches	-	288
TV - Instal & Rental Sky & Spark	239	644
Senior Events		870
R & M - Other	4,207	148
Prizegiving	1,588	3,248
Playing Equipment	9,764	8,525
	Apr-22	Apr-21

Notes

This statement is to be read in conjunction with the Notes to the Financial Statements and the accompanying Compilation Report.

Movements in Equity

Suburbs New Lynn Cricket Club Inc As at 30 April 2022

	30 Apr 2022	30 Apr 2021
Equity		
Opening Balance	204,762	165,799
Current Year Earnings	60,925	38,964
Total Equity	265,688	204,762

Notes

This statement is to be read in conjunction with the Notes to the Financial Statements and the accompanying Compilation Report.

Suburbs New Lynn Cricket Club Inc As at 30 April 2022

	30 Apr 2022	30 Apr 2021
Assets		
Bank		
Cash - ASB - Cheque Account	149,212	80,982
Commercial Term Deposit		50,000
Total Bank	149,212	130,982
Current Assets		
Accounts Receivable	10,932	6,189
Inventory	19,236	7,267
Total Current Assets	30,168	13,455
Fixed Assets		
Other Fixed Assets	34,519	34,519
less Accumulated Depreciation on Other Fixed Assets	(34,519)	(33,661)
Total Fixed Assets		858
Non-current Assets		
Loan No 2 KMPCT	74,000	24,000
Loan to KMPCT	45,700	45,700
Total Non-current Assets	119,700	69,700
Total Non-current Assets Total Assets	119,700 299,080	69,700 214,996
		-
otal Assets		-
otal Assets Liabilities		_
otal Assets Liabilities Current Liabilities	299,080	214,996
Current Liabilities Accounts Payable	299,080 5,473	214,996
Current Liabilities Accounts Payable Aussie Tour	5,473 8,842	214,996 4,891
Current Liabilities Accounts Payable Aussie Tour GST	5,473 8,842 2,886	214,996 4,891
Current Liabilities Current Liabilities Accounts Payable Aussie Tour GST Income in Advance	5,473 8,842 2,886 15,000	214,996 4,891 - 184
Current Liabilities Accounts Payable Aussie Tour GST Income in Advance PAYE/WT Payable	299,080 5,473 8,842 2,886 15,000 1,192	214,996 4,891 - 184 - 579
Current Liabilities Accounts Payable Aussie Tour GST Income in Advance PAYE/WT Payable Wages Payable - Payroll	299,080 5,473 8,842 2,886 15,000 1,192	214,996 4,891 - 184 - 579 4,579
Current Liabilities Accounts Payable Aussie Tour GST Income in Advance PAYE/WT Payable Wages Payable - Payroll Total Current Liabilities	5,473 8,842 2,886 15,000 1,192	214,996 4,891 - 184 - 579 4,579 10,233
Current Liabilities Accounts Payable Aussie Tour GST Income in Advance PAYE/WT Payable Wages Payable - Payroll Total Current Liabilities Total Liabilities	299,080 5,473 8,842 2,886 15,000 1,192 - 33,393 33,393	214,996 4,891 184 579 4,579 10,233
Current Liabilities Accounts Payable Aussie Tour GST Income in Advance PAYE/WT Payable Wages Payable - Payroll Total Current Liabilities	299,080 5,473 8,842 2,886 15,000 1,192 - 33,393 33,393 265,688	214,996 4,891 184 579 4,579 10,233 10,233
Current Liabilities Accounts Payable Aussie Tour GST Income in Advance PAYE/WT Payable Wages Payable - Payroll Total Current Liabilities fotal Liabilities Fotal Liabilities Equity Account Funds and Reserves	299,080 5,473 8,842 2,886 15,000 1,192 33,393 33,393 265,688	214,996 4,891 184 579 4,579 10,233 10,233 204,762
Current Liabilities Accounts Payable Aussie Tour GST Income in Advance PAYE/WT Payable Wages Payable - Payroll Total Current Liabilities Fetal Liabilities Fetal Assets Equity	299,080 5,473 8,842 2,886 15,000 1,192 - 33,393 33,393 265,688	214,996 4,891 184 579 4,579 10,233 10,233

Notes to the Financial Statements

Suburbs New Lynn Cricket Club Inc For the year ended 30 April 2022

1. Statement of Accounting Policies

The financial statements presented here are for the entity Suburbs New Lynn Cricket Club Inc, a registered company under the Companies Act 1993.

Suburbs New Lynn Cricket Club Inc qualifies as an exempt company under the Financial Reporting Act 1993. These financial statements have been prepared in accordance with the Financial Reporting Act 1993 and the Financial Reporting Order 1994.

The accounting principles recognised as appropriate for the measurement and reporting of earnings and financial position on an historical cost basis have been used, with the exception of certain items for which specific accounting policies have been identified.

2. Changes in Accounting Policies

There have been no changes in Accounting Policies. All policies have been applied on bases consistent with those used in previous years.

3. Fixed Assets and Depreciation

All fixed assets are recorded at cost less accumulated depreciation.

Depreciation of the assets has been calculated at the maximum rates permitted by the Income Tax Act 2007.

The entity has the following asset classes:

4. Goods and Services Tax

These financial statements have been prepared on a GST exclusive basis with the exception of Accounts Receivable and Accounts Payable.

Income Tax

Income Tax expense as the entity is a not for profit organisation.

6. Inventories

Inventories are recorded at the lower of cost and net realisable value.

7. Investments

Investments are carried at the lower of cost and net realisable value. Where in the Directors' opinion there has been a permanent reduction in the value of the investments this has been brought to account in the current period.

8. Leases

Finance Leases

Assets purchased or used pursuant to finance leases are included as fixed assets in the Statement of Financial Position and depreciated at maximum rates allowed by the Income Tax Act 2007. Finance leases, which effectively transfer to the lessee substantially all the risks and benefits incidental to ownership of the property, are capitalised at the present value of the minimum lease payments. A corresponding liability is also disclosed with lease payments being apportioned between the liability and interest payments.

Operating Lease

Operating leases are those which all the risks and benefits are substantially retained by the lessor. Lease payments are expensed in the periods the amounts are payable.

9. Accounts Receivable

Receivables are stated at their estimated realisable value. Bad debts are written off in the year in which they are identified.

Notes to the Financial Statements

10. Audit

These financial statements have been audited.

11. Contingent Liabilities

At balance date contingent liabilities have been estimated at \$Nil.

12. Qualifying Company Regime

Suburbs New Lynn Cricket Club Inc is not registered as a Qualifying Company (QC).

13. Fixed Assets

The entity has the following fixed assets recorded:

Other Fixed Assets	
At cost	34,519
Less Accumulated Depreciation	(34,519)
Total Fixed Assets	

AUDITORS REPORT TO THE READERS OF THE FINANCIAL STATEMENTS OF THE SUBURBS NEW LYNN CRICKET CLUB INCORPORATED

I have audited the financial statements set out on pages to. The financial statements provide information about the past financial performance of the Club as at 30 April 2022.

Committee's Responsibilities.

The Committee is responsible for the preparation of the financial statements which give a true and fair view of the financial position of the Club as at 30 April 2022 and the results of operations for the twelve months ended 30 April 2022.

Auditors Responsibilities

It is my responsibility to express an independent opinion on the financial statements presented by the Committee and to report my opinion to you.

Basis of Opinion

An audit includes examining, on a test basis, evidence relevant to the amounts and disclosures in the financial statements. It also includes assessing:

- The significant estimates and judgements made by the Committee in the preparation of the financial reports and
- Whether the accounting policies are appropriate to the Club's circumstances, consistently applied and adequately disclosed.

I conducted my audit in accordance with generally accepted auditing standards in New Zealand. I planned and performed my audit so as to obtain all the information and explanations that I considered necessary. I obtained sufficient evidence to give reasonable assurance that the financial statements are free from material misstatements, whether caused by fraud or error. In forming my opinion I also evaluated the overall adequacy of the presentation of information in the financial statements. Other than in my capacity as auditor, I have no relationship with or interest in the Club.

Unqualified Opinion

I have obtained all the information and explanations I have required. In my opinion:

- Proper accounting records have been kept by the Committee as far as appears from my examination of its records and
- The financial statements comply with generally accepted accounting practice.
- The financial statements give a true and fair view of the financial position of the Club as at 30 April 2021 and the results of its operations and cash flows for the twelve months ended on that date.

My audit was completed on 12 June 2022 and my unqualified opinion is expressed as at that date.

Ross Hick C.A., B.Com. Accountant

Accountant Auckland